



User Manual

MAGS 13.0

Maryland State Commission on Criminal Sentencing Policy

University of Maryland 4511 Knox Road, Suite 309 College Park, MD 20742-8660 (301) 403-4165/phone msccsp@umd.edu www.msccsp.org

Table of Contents

1 – Introduction	1
1.1 Purpose	1
2 – Introducing the Maryland Automated Guidelines System	1
2.1 Overview	1
2.2 Guidelines Calculator Tool	2
2.3 Parties Responsible for MAGS Entry	2
2.4 User Access Levels	3
2.5 Login Procedures and System Support	4
Login Procedures	4
System Support	5
2.6 Cases Requiring a Sentencing Guidelines Worksheet	6
2.7 Creating a Sentencing Guidelines Worksheet	7
Cases Involving Multiple Criminal Events	7
How to Avoid Creating a Duplicate Worksheet	8
2.8 Searching for and Copying an Original, Submitted Worksheet for an Upcoming Re or Three-Judge Panel Review Involving a Crime of Violence (COV)	•
2.9 Searching for and Editing a Previously Started Case	10
2.10 Deleting a Previously Started Case or Offense	12
2.11 Inactive Cases in MAGS	13
3 – Procedures in MAGS	14
3.1 Overview	14
3.2 Navigation	14
3.3 Entering Dates	14
3.4 Required Fields	14
3.5 Drop Down Menus	14
3.6 Informational Resources	14
4 – Viewing/Entering a Sentencing Guidelines Worksheet	
4.1 Worksheet Preparer/Offender Information	15
4.2 Offender Score	
4.3 List of Offenses	
Attempt, Conspiracy, Solicitation	
Enhancements	20
Multiple Victims Stacking Rule	21

	Offense Score	22
	Guidelines Calculation	23
	Adding Additional Offenses	23
	Offenses Involving Mandatory Consecutive Sentences	22
	Modifying Entered Offenses	25
	Differing Offender Scores as Displayed on the PDF	24
4.4 Vi	ctim Information	26
4.5 Se	ntence	27
	Total Sentence	28
	Suspend All But All	28
	Credit for Time Served	29
	Home Detention	29
	Guidelines Applicable Sentence	30
	Subsequent Offender Proven	30
	Restitution Proven	30
	Sentence Served	30
	PBJ	31
4.6 Gu	uidelines/Overall Sentence	33
4.7 Al	ternatives to Incarceration	34
4.8. D	eparture	35
4.9 Vi	ew/Print/Save Sentencing Guidelines Worksheet	37
	Saving the Worksheet	38
	Printing the Worksheet	38
4.10 S	ubmission of Completed Sentencing Guidelines Worksheet	39
4.11 C	Distribution of Completed Sentencing Guidelines Worksheet	40
4.12 N	Aaking Changes to a Sentencing Guidelines Worksheet After Submission	40
4.13 \	/iewing a Copy of a Submitted Sentencing Guidelines Worksheet	40

1 – Introduction

1.1 Purpose

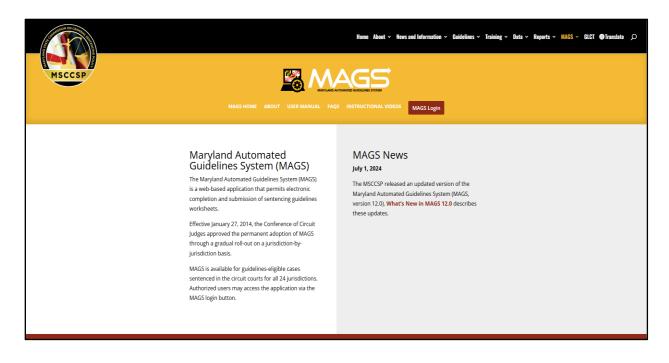
This document provides users of the Maryland Automated Guidelines System (MAGS) information on how to navigate and operate MAGS. For information on applying the Sentencing Guidelines, please refer to the Maryland Sentencing Guidelines Manual, available from the Maryland State Commission on Criminal Sentencing Policy (MSCCSP) website (<u>www.msccsp.org</u>).

2 – Introducing the Maryland Automated Guidelines System

2.1 Overview

The purpose of MAGS is to fully automate sentencing guidelines calculation in a web-based application that allows criminal justice partners to complete and submit guidelines worksheets electronically. The automated system calculates scores automatically and presents the appropriate sentencing guidelines range for each case. The automated system allows the user to print a hard copy of the computed guidelines for each case and send completed forms to the MSCCSP electronically.

MAGS can be accessed from the MSCCSP website at <u>www.msccsp.org/MAGS</u>. MAGS should be utilized to initiate, edit, and submit *official* guidelines worksheets and therefore requires a User Id and password for access to the application.



MAGS is compatible with Microsoft Edge, Mozilla Firefox, Safari, and Google Chrome web browsers.

2.2 Guidelines Calculator Tool

Users wishing to simply calculate sample guidelines under various sentencing scenarios should utilize the *Guidelines Calculator Tool*, which can be accessed from the quick link on the left-hand side of the MSCCSP website at <u>www.msccsp.org</u>. The *Guidelines Calculator Tool* does not require a User Id or password and does not save any of the entered information to the system.

Offer	nder Information	Offender Score	List of Offenses	
		Maryland Guidelines Calculator Tool		Next
Last Name	First Name	Middle Name	Suffix Please Select	v
Sex Please Select	Date of Birth	/ DD	7 YWY	
PSI Please Select	Jurisdiction Please Select		Circuit	
View worksheet PDF	- Maryland 3	Nate Commission on Criminal Sentencing Policy (MSCCSP 4511 Knox Rada, Suite 309 College Park, MD 2074-2660 Phone: (301) 403-4165 www.msccsp.org		Next

2.3 Parties Responsible for MAGS Entry

Designated users such as a State's Attorney or Parole and Probation agent (if a pre-sentence investigation (PSI) is ordered) will originate the worksheet process and complete all of the sentencing guidelines information up to the point of specific sentence information. At the time of sentencing, the court clerk, judge, or judge's designee¹ will access MAGS to enter the necessary sentence information for an already initiated case and provide the reason(s) for departure, if necessary. Public defenders and private defense attorneys who have registered to access MAGS will have the ability to view an initiated worksheet prior to its submission by the court clerk, judge, or judge's designee. For more information on the various user access levels, please review Section 2.4 of this manual.

¹ Judges' designees include judges' law clerks and administrative assistants/secretaries.

2.4 User Access Levels

User access to MAGS will vary depending on agency affiliation. The MSCCSP has identified 12 different user groups. These groups and their respective access levels are illustrated below.

	Maryland Automated Guidelines System (MAGS)							
	Stand-Alone GL Calculator Tool	Create Case	Edit Case Prior to Submission	View Case Prior to Submission	Delete Case Prior to Submission	Submit Case	Access Submitted Case	Copy Submitted Case***
MSCCSP Staff	Yes	Yes	Yes	Yes	Yes	Yes	Yes*	Yes
Judges (Active and Retired)	Yes	Yes	Yes	Yes	Yes	Yes	Yes*	Yes
Judges' Law Clerks	Yes	Yes	Yes	Yes	Yes	Yes**	Yes*	Yes
Judges' Administrative Assistants/Secretaries	Yes	Yes	Yes	Yes	Yes	Yes**	Yes*	Yes
Court Clerks	Yes	Yes	Yes	Yes	Yes	Yes**	Yes*	Yes
State's Attorneys	Yes	Yes	Yes	Yes	Yes	No	No	Yes
Office of the Attorney General	Yes	Yes	Yes	Yes	Yes	No	No	Yes
Office of the Maryland State Prosecutor	Yes	Yes	Yes	Yes	Yes	No	No	Yes
Parole and Probation agents	Yes	Yes	Yes	Yes	Yes	No	No	Yes
Public Defenders	Yes	No	No	Yes	No	No	No	No
Private Attorneys	Yes	No	No	Yes	No	No	No	No
Technical Services Staff	Yes	Yes	Yes	Yes	Yes	No	No	Yes

* Only MSCCSP staff, court clerks, judges, and judges' designees have access to view submitted cases via the MAGS application. Only MSCCSP staff have access to edit a submitted case.

** The County Administrative Judge has the authority to decide as to whether court clerks, judges' law clerks and/or judges' administrative assistants/secretaries will be granted permission to submit completed cases.

*** In advance of a new reconsideration/modification or three-judge review hearing involving a crime of violence as defined in CR, §14-101, this feature should be used to generate a copy of the guidelines worksheet that was submitted for the original sentencing event.

2.5 Login Procedures and System Support

Login Procedures

Authorized users should access MAGS through the MAGS Login button on the MSCCSP website at: <u>www.msccsp.org/MAGS</u>.

Most user logins will be authenticated through the active directories or work email of the user's individual agency. The exception to this rule is the Garrett County State's Attorney's Office, Office of the Maryland State Prosecutor, and private defense attorneys who will be authenticated through an active directory managed by MSCCSP staff. Users associated with an individual agency/county will have a User Id that starts with a prefix corresponding to their agency/county. The User Id prefix will typically be followed by the user's regular active directory user name and their corresponding password. For Parole and Probation agents, the active directory user name is the agent's desktop user name, which typically consists of the first six letters of the individual's last name, followed by the first initial and middle initial. The prefixes for various individuals/agencies are listed below:

County Agencies

	User								
Jurisdiction	Circuit Court Judges	Law Clerks	Court Clerks	Judges' Administrative Assistants	State's Attorneys				
Allegany	courts\	courts\	courts\	courts\	01sao\				
Anne Arundel	courts\	courts\	courts\	courts\	02sao\				
Baltimore Co.	courts\	courts\	courts\	courts\	03sao\				
Calvert	courts\	courts\	courts\	courts\	04sao\				
Caroline	courts\	courts\	courts\	courts\	05sao\				
Carroll	courts\	courts\	courts\	courts\	06sao\				
Cecil	courts\	courts\	courts\	courts\	07sao\				
Charles	courts\	courts\	courts\	courts\	08sao\				
Dorchester	courts\	courts\	courts\	courts\	09sao\				
Frederick	courts\	courts\	courts\	courts\	10sao\				
Garrett	courts\	courts\	courts\	courts\	11sao\				
Harford	courts\	courts\	courts\	courts\	12sao\				
Howard	courts\	courts\	courts\	courts\	13sao\				
Kent	courts\	courts\	courts\	courts\	14sao\				
Montgomery	courts\	courts\	courts	courts\	Work Email				
Prince George's	16court\	16court\	16court\	16court\	16sao\				
Queen Anne's	courts\	courts\	courts\	courts\	17sao\				
St. Mary's	courts\	courts\	courts\	18jaa\	18sao\				
Somerset	courts\	courts\	courts\	courts\	19sao\				

Talbot	courts\	courts\	courts\	courts\	20sao\
Washington	courts\	courts\	courts\	courts\	Work Email
Wicomico	courts\	courts\	courts\	courts\	22sao\
Worcester	courts\	courts\	courts\	courts\	23sao\
Baltimore City	courts\	courts\	courts\	courts\	24sao\

Statewide Agencies

User	Prefix
Office of the Attorney General	oag\
Office of the Maryland State Prosecutor	omsp\
Parole and Probation agents	mdcs\
Private Defense Attorneys	mags\
Public Defense Attorneys	pubd\

Private defense attorneys may request a MAGS User Id and password by submitting an e-mail request to the MSCCSP at <u>msccsp@umd.edu</u> with their full name (including middle initial), their Client Protection Fund number (CPF), and the address they used to register with the CPF of the Bar of Maryland. Private defense attorneys should contact the MSCCSP Helpdesk if they need assistance with either their User Id or password.

System Support

Users other than the Garrett County State's Attorney's Office, Office of the Maryland State Prosecutor and private defense attorneys should contact their individual agency's Information Technology (IT) department for assistance with User Ids and/or passwords. Users in the Garrett County State's Attorney's Office, Office of the Maryland State Prosecutor and private defense attorneys should contact the MSCCSP Helpdesk if they need assistance with either their User Id or password.

If there is a MAGS system problem (i.e., the application is not responding or login authentication process is not functioning properly), please report the issue to the MSCCSP Helpdesk (M-F, 9-5) at (301) 403-4165.

2.6 Cases Requiring a Sentencing Guidelines Worksheet

The following table illustrates the various circumstances in which a sentencing guidelines worksheet is or is not required. For easy reference, this table may be accessed in MAGS by clicking on the Information O icon to the right of the *Add New* button on the *Home* screen.

Guidelines eligible cases requiring a worksheet in MAGS are flagged with **Mags: Yes** on the Maryland Electronic Courts (MDEC) criminal docket. Please note that the flag may not accurately identify all guidelines eligible cases, including sentence reconsiderations/modifications and three-judge panel reviews involving a crime of violence, and resolution events or status hearings where there is a plea and the defendant is sentenced immediately.

For Cases Origina	ating in Circuit Court
Sentencing Guidelines Worksheet Required	Sentencing Guidelines Worksheet <u>Not</u> Required
 Offenses originally prosecuted in Circuit Court All pleas, including binding pleas, non-binding pleas, and pleas of <i>nolo contendere</i> (no contest) by the offender Sentences to probation before judgment (PBJ) Initial sentences with a condition of drug court or an inpatient commitment under Health General Article, Title 8, Subtitle 5, Annotated Code of Maryland Reconsiderations/modifications involving a crime of violence (as defined in Criminal Law Article, §14-101, Annotated Code of Maryland) if there is an adjustment to the active sentence Three-judge panel reviews involving a crime of violence if there is an adjustment to the active sentence 	 Violations of public local laws and municipal ordinances Offenses that carry no possible penalty of incarceration Criminal nonsupport and criminal contempt Cases adjudicated in a juvenile court Cases in which the offender was found not criminally responsible (NCR) Reconsiderations/modifications not involving a crime of violence Reconsiderations/modifications involving a crime of violence Three-judge panel reviews not involving a crime of violence Three-judge panel reviews involving a crime of violence Three-judge panel reviews involving a crime of violence
For Cases Origina	iting in District Court
Sentencing Guidelines Worksheet Required	Sentencing Guidelines Worksheet <u>Not</u> Required
 Prayers for a jury trial if a pre-sentence investigation (PSI) is ordered Appeals from District Court if a PSI is ordered 	 Prayers for a jury trial if a PSI is <u>NOT</u> ordered Appeals from District Court if a PSI is <u>NOT</u> ordered

2.7 Creating a Sentencing Guidelines Worksheet

A sentencing guidelines worksheet is created by clicking on the *Add New* button from the MAGS *Home* screen. Once a worksheet has been created in MAGS, the Offender Information, Offender Score, Offense Information, Victim Information, Sentence, Alternatives to Incarceration, and Departure Information can be entered. Please note that the *Add New* option will only be available to users with permission to create a case (see Section 2.4 for details on user access and permissions).

					\mathbf{i}
Logged in as mags\state.					Log Off
Jurisdiction:	SID:	First Name:	Last Name:	Case #:	Sort By:
All	✓ Enter SID	Enter First Name	Enter Last Name	Enter Case #	
Worksheet ID:					Sourch Add New @
Include Submitted Wor	ksheets				

Cases Involving Multiple Criminal Events

If multiple criminal events (as often indicated by multiple unique case numbers) are being sentenced by the <u>same</u> <u>judge</u> on the <u>same day</u>, then only <u>one</u> set of sentencing guidelines worksheets should be initiated for all of the cases. All case numbers within the same sentencing event will have the <u>same worksheet ID</u> (WS ID). The overall sentence across all included offenses will be compared to the overall guidelines range across all events and offenses to determine if the sentence is a departure from the guidelines.

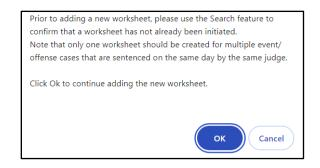
To ensure proper calculation of the overall guidelines range in a multiple criminal event/single sentencing event scenario, if a user attempts to initiate a worksheet with the same offender name, date of birth, and jurisdiction as a previously initiated but <u>unsubmitted</u> worksheet, MAGS will display the following alert message, prompting the user to combine the worksheets for all case numbers within the same sentencing event under one worksheet ID.

			MAG	S	_	
Logged in as <i>møgs\state</i> . Last Name: ADAMS First Nam	the same senter		Duplicate Worksheet! n are the same as another existing worksheet ID. If th in front of the same judge), the worksheets for all ca		Log Off Hom	e Search
Last Name: ADAMS First Name: ADAMS Offender Information Offender Information	If you are attem cases listed belo	pting to enter information for a ca w, please click " Select " next to th	ase that is being sentenced on the same day and in 1 e case information of the already existing worksheet HN ADAMS Case number: C10CR24001475 Title/ .	, and then add this instant case information.	to Departure / S	Submit
* Worksheet Prepared By: KEN PHEUP5 * Title/Agency: State's Attorney's Office	If you are initiati	ing a new guidelines worksheet fo worksheet for new sentencing er	r a case that is being sentenced separately from the event' to continue with this worksheet. e with initiating new worksheet for new sentence	case(s) listed above, click "Continue with	Save this page) Next
* Last Name	L	* First Name	Middle Name	Suffix		
ADAMS		JOHN		Please See		~
* SID# 😮						
1457681						
Sex		* Date of Birth				
Male	~	03	/ 15	/ 1989		
PSI		Jurisdiction		Circuit		

If the worksheet preparer is attempting to enter information for a case that is being sentenced on the same day and in front of the same judge as one of the existing cases listed in the alert, click "**Select**" next to the case information of the already existing worksheet, and then add the instant case information.

How to Avoid Creating a Duplicate Worksheet

Before creating a new sentencing guidelines worksheet, users should first search for a sentencing event by jurisdiction, SID number, first name, last name, case number, and/or worksheet ID (WS ID) to make sure that a worksheet for the sentencing event has not already been initiated by another user. This step is critical to ensure that duplicate worksheets are not created for the same sentencing event. When a user selects the *Add New* button, an alert message will ask the user to verify that they are not creating a duplicate case. Users should select "OK" to continue if they are confident that they are initiating a new case.



To prevent duplicate submissions, MAGS will also display a failed submission alert if a user attempts to submit a worksheet with the same SID number, date of birth, and sentencing date as a previously submitted case.

2.8 Searching for and Copying an Original, Submitted Worksheet for an Upcoming Reconsideration/Modification or Three-Judge Panel Review Involving a Crime of Violence (COV)

In addition to original sentencings, a new worksheet shall be initiated for a sentence reconsideration/modification or a three-judge panel review, provided that the reconsideration/modification or review involves *a crime of violence* (COV) as defined in CR, § 14-101 and there is an adjustment to the defendant's active sentence (i.e., period of active incarceration). To note, the guidelines for the sentence reconsideration/modification or three-judge panel review shall be the same as they were for the original sentencing event.

To streamline the worksheet initiation process for a reconsideration/modification or a three-judge panel review involving a COV, users may utilize the *Reconsideration/Modification or Three-Judge Review for COV Sentences* box on the MAGS *Home* screen. This feature allows users to search for and generate a copy of the guidelines worksheet that was submitted for the original sentencing event. Post-reconsideration/modification or three-judge review hearing, judges and/or their designees will then proceed with entering the modified sentence information.

To utilize this feature, users who have copying capability (see Section 2.4 for details on user access and permissions) should check the *Reconsideration/Modification or Three-Judge Review for COV Sentences* box under the *Add New* button and then search the applicable case number using the following format on the *Home* screen:

- CJJCRYY###### (or, if applicable, pre-MDEC case number format)
- Where JJ= 2-digit jurisdiction code and YY= filing year
- Pre-MDEC Baltimore City case numbers should be entered using their standard, nine-digit, case number format.

								/
								/
								/
				MARYLAND	AUTOMATED GUIDE	ELINES SYSTEM	/	
Logged in as <i>mags\state</i> .								Log Off
Jurisdiction:		SID:	First Name:		Last Name:	Case #:	Sort By:	
All	、	Enter SID	Enter First No	ime	Enter Last Name	02K14001176		~
Worksheet ID:							\downarrow	Search Add New 🕑
								deration/Modification or
							Three-Judge Revi	iew for COV Sentences 🔞
Include Submitted Wo	rksheets							
Select	WS ID	Jurisdiction	SID	First Name	Last Name	Case #	Sentencing Date	Submitted
Submitted	65843	Anne Arundel	994075	MICHAEL	SMITH	02K14001176	04/23/2019	
	-						Records: 1 to 1 out of 1	Page: 1 🗸

If the original worksheet is found, please click the copy icon (E) for that case.

Note: If the original worksheet was not submitted via MAGS for the original sentencing event, please click the *Add New* button to initiate a new worksheet for the sentencing event. In this instance, MAGS will calculate the guidelines based on those in effect at the time of sentencing. If the guidelines are different from those calculated for the original sentencing, the State's Attorney or defense counsel may bring this to the attention of the judge.

Once the worksheet has been copied, except for the worksheet preparer name and title, the Offender Information, Offender Score and List of Offenses tabs will pre-populate based on the guidelines calculation and information submitted for the original sentencing event. Most of the information within these tabs will be disabled and are not editable, as the guidelines for the sentence reconsideration/modification or three-judge panel review shall be the same as they were for the original sentencing event.

			MARYLAND AU	JTOMATED GUIDELI	INES SYSTEM		
e .							Log Off Home S
Offender Information	Offender Score	List of Offenses	Victim Information	Sentence	GLS/Overall Sentence	Alternatives to Incarceration	Departure / Submit
			Maryland Sentencing Guidelines	s Worksheet			Save this page
* Worksheet Prepared By:							
Title/Agency: Please Select							
Please Select	*						
Last Name		First Name		Middle Name		Suffix	
SMITH		MICHAEL		KIRK		Please Select	
SID# 🔞							
994075							
Sex		Date of Birth					
Male	~	11		/ 24	/	1969	
PSI		* Jurisdiction				Circuit	
No	~	2 - Anne Arundel			~	5	
Representation:		* Ethr	nicity: Hispanic/Latino Origin:		* Race:		
		✓ No			 American Indian or 	Alaskan Native	
Public Defender					Asian Black or African Am		
Public Defender							
Public Defender							
Public Defender					 Native Hawaiian or White 		

To note, it may be necessary to select a response for "Ethnicity" and "Race" if no selection was made when the original worksheet was submitted. Effective April 1, 2021, "Ethnicity" and "Race" have become mandatory fields in MAGS. The Victim Information tab is the last tab that will need to be completed in advance of the new reconsideration/modification or three-judge panel review.

Post-hearing, judges and their designees may then proceed with entering relevant victim information, as well as the modified sentence information on the Sentence, GLS/Overall Sentence, Alternatives to Incarceration and Departure/Submit tab and submit the worksheet.

			MARYLAND AU		NES SYSTEM		
Logged in as <i>mags\state</i> .							Search
Offender Information	Offender Score	List of Offenses	Victim Information	Sentence	GLS/Overall Sentence	Alternatives to Incarceration	Departure / Submit
		Ma	aryland Sentencing Guidelines	Worksheet			Save this page Next
Worksheet Prepared By: Title/Agency: Please Select	v						
* Last Name SMITH * SID# •		* First Name MICHAEL		Middle Name KIRK		Suffix Please Select	~
994075 Sex Male	~	Date of Birth		/ 24		/ 1969	
PSI No	~	Jurisdiction 2 - Anne Arundel			~	Circuit S	
Representation: Public Defender		* Ethnic No	ity: Hispanic/Latino Origin:		Race: Arian Indian of Asian Black or African A Native Hawaiian o White Other Unknown		

2.9 Searching for and Editing a Previously Started Case

Users may search for a previously started case on the *Home* screen by entering the jurisdiction, SID number, first name, last name, case number, and/or worksheet ID (WS ID) and clicking the *Search* button. Users have the option to sort available records by jurisdiction, SID number, first name, last name, case number, or sentencing date. Records will be sorted first by the variable of interest and then by last name. To make changes to a worksheet, click on the Edit \checkmark icon under the "Select" column which corresponds to the case of interest. <u>Please note that the edit option will only be available to users with permission to edit a case (see Section 2.4 for details on user access and permissions).</u> Users may view a PDF of the guidelines worksheet by clicking on the PDF icon which corresponds to the case of interest.

						DELINES SYSTEM		
.ogged in as mags\st	tate.							Log Of
Jurisdiction:		SID:	First Name	:	Last Name:	Case #:	Sort By:	
Frederick		Enter SID	michael		jones	Enter Case #		\. ·
Worksheet ID:								Search Add New ?
Include Submitted	Worksheets							ration/Modification or w for COV Sentences 💡
elect	WS ID	Jurisdiction	SID	First Name	Last Name	Case #	Sentencing Date	Submitte
/ 亩 ±	152094	Frederick	1123665	MICHAEL	JONES	C10CR24001475		
/ 🕁 🛨	152094	Erederick	1123665	MICHAEL	JONES	C10CR24002523		
/ Ψ 🛎								

If a sentencing event involves multiple case numbers, an entry will be displayed for each unique case number. The multiple case numbers will be linked by their shared worksheet ID (WS ID). For example, the two cases illustrated above (Name=Jones, Michael; SID=1123865) involve two offenses with two unique case numbers. The MAGS application recognizes these two case numbers as a linked sentencing event because they were entered by the

initial preparer of the guidelines worksheet as one sentencing event. As such, these two case numbers have the same worksheet ID (WS ID). The user can make changes to the guidelines worksheet for the entire sentencing event by clicking the Edit icon for either of the displayed entries. Any changes to one of the displayed entries will be saved for the overall case. If one of the displayed entries is deleted, <u>all</u> entries within the sentencing event will also be deleted (see Section 2.9 for additional details on deleting a case in MAGS).

2.10 Deleting a Previously Started Case or Offense

Users may wish to delete an entire sentencing event from MAGS, for example when a case has been *nolle prosequi* or the defendant has been found not criminally responsible (NCR). To delete a worksheet from MAGS, click on the Delete $\widehat{\mathbf{m}}$ icon which corresponds to the case of interest. <u>Please note that the delete option will only be available to users with permission to edit and delete a case (see Section 2.4 for details on user access and permissions).</u> Please also note that when one entry is deleted from the home screen, <u>all</u> entries associated with the same worksheet ID (WS ID) or sentencing event will also be deleted. For example, in the sample sentencing event below, the defendant, Michael Jones has been charged with two offenses, each with a separate case number. The defendant was found not criminally responsible. The user must now delete the sentencing event from MAGS. The user may click on the Delete $\widehat{\mathbf{m}}$ icon for either of the cases, and the entire sentencing event will be deleted from MAGS.

Frederick Worksheet ID:	← Enter SID		michael	jones	Enter Case #		~
Frederick Worksheet ID:	✓ Enter SID		michael	jones	Enter Case #		~
Frederick							~
Jurisdiction:	SID:	F	rst Name:	Last Name:	Case #:	Sort By:	
ogged in as mags\state				UTOMATED GUIDELINES S			Log C

If users wish to delete only a single offense or multiple offenses from the sentencing event, without deleting the entire sentencing event, for example when one offense is merged with another, the user should click on the Edit

					D AUTOMATED GUI	DELINES SYSTEM		
Logged in as mags\state	8.							Log Off
Jurisdiction:		SID:	First Name:		Last Name:	Case #:	Sort By:	
Frederick	~	Enter SID	michael		jones	Enter Case #		~
Worksheet ID:	orksheets							Search Add New O deration/Modification or ew for COV Sentences O
Select	WS ID	Jurisdiction	SID	First Name	Last Name	Case #	Sentencing Date	Submitted
A t	152094	Frederick	1123665	MICHAEL	JONES	C10CR24001475		
/ 🗊 🛨	152094	Frederick	1123665	MICHAEL	JONES	C10CR24002523		
							Records: 1 to 2 out of 2	Page: 1 🗸

icon which corresponds to the sentencing event of interest.

The user should then proceed to the List of Offenses tab and click on the Delete \square icon which corresponds to the offense(s) the user wishes to delete.

				MARYLAND AUT		NES SYSTEM		
Logged in as mag	s\state.							Log Off Home Search
Last Name: JONES		ICHAEL SID:1123 Offender Score	665 List of Offenses	Victim Information	Sentence	GLS/Overall Sentence	Alternatives to Incarceration	Departure / Submit
			Maryland Se	ntencing Guidelines Works	heet		Sav	ve this page Previous Next
Add Offense								
Event #	Count	Offense Descript CDS distribution, I	tion PWID, manufacture, etc	Guideling		Case #		Select
2	2	Cocaine Destruction of pro	operty, less than \$1,000	P to 9M P to P		C10CR2400147 C10CR2400252		/ 0 / û
Overall Guidelines	Range: P To 9M							

After the selected offense(s) have been deleted, the guidelines will be automatically adjusted to account for only the remaining offense(s) in the sentencing event. For example, in the above sentencing event, the defendant Michael Jones was charged with two offenses, each with a separate case number. This sentencing event consisted of two criminal events, each with one offense. The individual guidelines ranges for criminal events 1 and 2 were Probation to 9M and Probation to Probation, respectively. The overall guidelines range was Probation to 9M. Case number C10CR24001475 was *nolle prosequi*. The user deleted the offense associated with case number C10CR24001475. The overall guidelines range was then automatically adjusted to reflect Probation to Probation, the range for the single offense remaining in the sentencing event.

				MARYLAND AUT		S SYSTEM			
Logged in as <i>mag</i>	s\state.						Lo	og Off Home	Sear
Last Name: JONES	First N	lame: MARCUS	SID: 1123665						
Offende Informatio		offender Score	List of Offenses	Victim Information	Sentence	GLS/Overall Sentence	Alternatives to Incarceration	Departure Submit	
			Maryland Senten	cing Guidelines Works	iheet		Save this pa	ge Previous	Ne
Add Offense	Count	Offense Des	cription	G	uidelines	Cas	o #	Select	

2.11 Inactive Cases in MAGS

MAGS will automatically delete cases with no activity (i.e., have not been edited and/or saved) after 1 year. If sentencing in a case has been postponed, it is imperative that the user retrieve, open, and re-save the case in MAGS prior to the expiration of the 1-year period in order to prevent automatic deletion of the case.

3 – Procedures in MAGS

3.1 Overview

MAGS provides the user with a variety of ways to navigate through the application. This section presents the options available regardless of the current location of the user within MAGS. Each of the subsequent sections presents navigation details relevant to that section. Also contained in this section are any conventions the user may see throughout MAGS.

3.2 Navigation

The following image shows the navigation structure for MAGS. Each tab represents the major areas/sections within the application. There are eight sections (or screens). The screens are listed in the order which mimics the flow of the paper guidelines worksheet.

Clicking on a tab will bring the user to the entry point of that section.

Logged in as <i>mags\state</i> .							Log Off Home Search
Last Name:MCWILLIOMS	First Name: THOMAS	SID:1123665					
Offender Information	Offender Score	List of Offenses	Victim Information	Sentence	GLS/Overall Sentence	Alternatives to Incarceration	Departure / Submit
		Marylan	d Sentencing Guidelines	Worksheet			Save this page Next

Users must click the *Save this page* button prior to navigating to another area of the guidelines worksheet.

3.3 Entering Dates

Where appropriate, dates should be entered in MM/DD/YYYY format.

3.4 Required Fields

Fields marked with a red asterisk (*) are required fields. If the user attempts to click the *Save this page* button from a screen in MAGS without entering valid values in all required fields on that screen, an error message will be displayed. To correct the error, simply fill in the field noted in the error message with a valid value and click the *Save this page* button again.

3.5 Drop Down Menus

Fields marked with provide the user with a drop down menu of choices.

3.6 Informational Resources

Fields marked with earrow Provide the user with an expanded explanation.



4 – Viewing/Entering a Sentencing Guidelines Worksheet

4.1 Worksheet Preparer/Offender Information

The first part of this section captures information about the worksheet preparer. The *Worksheet Prepared By* field should be completed by the initial preparer of the worksheet. This is typically someone from the State's Attorney's Office or a Parole and Probation agent if a PSI was ordered. Next, the title or agency of the initial preparer of the worksheet should be selected from the drop down menu.

Logged in as <i>mags\state</i> .							Log Off Home Search
Last Name: MCWILLIAMS	First Name: THOMAS SI	D: 1123665					
Offender Information	Offender Score	List of Offenses	Victim Information	Sentence	GLS/Overall Sentence	Alternatives to Incarceration	Departure / Submit
		Maryla	and Sentencing Guidelines	Worksheet			Save this page Next
* Worksheet Prepared By:							
KEN PHELPS							
* Title/Agency:							
State's Attorney's Office	~						

The second part of this section captures basic demographic information about the offender.

- Last, First, and Middle Name Enter the last, first, and middle name of the offender. Please note that MAGS will automatically capitalize all names.
- Suffix Refers to "Jr.", "Sr.", "II", etc.
- SID The State Identification (SID) number is a unique identifier issued by the CJIS Central Repository. The SID number can be easily located on each page of the Maryland Rap Sheet above the offender's name. The SID number should be between three and eight digits in length, should be entered <u>without any letters, dashes, or other symbols</u>, and should never start with zero (0). Every effort should be made to locate and provide the SID number. Do not include SID numbers from other states in this field.
- Sex Indicate whether the offender is male or female.
- **Date of Birth** Enter date of birth in MM/DD/YYYY format.
- **PSI** Indicate whether a pre-sentence investigation was ordered for the offender.
- Jurisdiction Select the numeric code that corresponds to the jurisdiction in which the case was heard.
- **Circuit** Once the jurisdiction code is entered, MAGS will automatically populate this field with the corresponding circuit number.
- **Representation** Select whether the defendant's representation was private, public, court appointed, or self-represented.
- Ethnicity and Race –Indicate whether the offender is of Hispanic or Latino origin and then select the appropriate race categories as required by State Government Article, §10-603, Annotated Code of Maryland.

* Last Name		* First Name		Middle Name			1	Suffix	
MCWILLIAMS		THOMAS		JOHN				Please Select	~
* SID# 🚱									
1123665									
Sex		* Date of Birth							
Male	~	04	1	01			1	1980	
PSI		Jurisdiction						Circuit	
No	~	6 - Carroll				~		5	
Representation:		* Ethnicity: Hispanic/Latino Orig	gin:		_	* Race:			 —
Public Defender		✓ No			~	 American India Asian 	an oi	r Alaskan Native	
						Black or Africa		merican r other Pacific Islander	

Users must click the Save this page button prior to navigating to another area of the guidelines worksheet.

4.2 Offender Score

This section allows users to select the appropriate response category based on an offender's prior criminal history. Part A of the Offender Score, Relationship to the Criminal Justice System When Instant Offense Occurred, is disabled within this section and should be entered on the *Offense/Offender Score* screen, as the score may differ between offenses committed on different dates. Users should proceed with scoring parts B, C and D of the Offender Score as they remain consistent across all convicted offenses contained within a sentencing event. A PDF copy of the Prior Adult Criminal Record Matrix and Prior Record Worksheet may be viewed by clicking the heading text for Prior Adult Criminal Record, which is highlighted in blue.

	/								
			MARYLAND AUT		S ES SYSTEM				
Logged in as <i>mags\state</i> .							Log	Off Home	Search
.ast Name: MCWILLIAMS F	irst Name: THOMAS SID:1	123665							
Offender Information	Offender Score	List of Offenses	Victim Information	Sentence	GLS/Overall Sentence	Alternatives to Incarceration	Depa	arture / Sub	omit
/	/	Maryland S	entencing Guidelines Works	sheet			Save this page	Previous	Next
* A. Relationship to CJS When I 0 = None or Pending Cases 1 = Court or Other Criminal Ju		Part A of the Offender committed on differer		fense/Offender Score screen as	the score may differ between off	enses			
 B. Juvenile Delinquency () 0 = 23 years or older or 0 findi 	ings of a delinquent act w/in 5	years of the date of the most n	ecent instant offense						
 1 = Under 23 years and: 1 or 2 2 = Under 23 years and: 3 or n 									
C. Prior Adult Criminal Record @ 0 = None 1 = Minor 3 = Moderate 5 = Major D. Prior Adult Parole/Probate 0 = No 1 = Yes	0	Apply Decay Factor @ No Yes							
View worksheet PDF							Save this page	Previous	Next

Please note that if any component of the Offender Score is changed <u>after</u> a user has already calculated the sentencing guidelines, the individual and overall guidelines ranges will then be automatically updated to reflect the revised Offender Score.

Users must click the Save this page button prior to navigating to another area of the guidelines worksheet.

4.3 List of Offenses

This section collects individual offense information. New offenses are added by selecting the Add Offense button.

	MARYLAND AUTO		ES SYSTEM		
Logged in as mags\state.					Log Off Home Search
Last Name:MCWILLIAMS First Name:THOMAS SID:1123665					
Offender Information Offender Score List of Offenses	Victim Information	Sentence	GLS/Overall Sentence	Alternatives to Incarceration	Departure / Submit
Maryland Si	entencing Guidelines Workshe	et			Save this page Previous Next
Add Offense					
Event # Count Offense Description			Guidelines	Case #	Select

A new window will open to allow for the input of adjudicated offense information. Record the event number and count associated with the offense as it corresponds to the charging document. Identifying the correct event number for each offense is <u>critical</u> because the overall guidelines range is calculated based on the total number of events. While the count does not impact guidelines calculation, it is important for record keeping purposes for the count number entered in MAGS to match the count number in the charging document.

A single criminal event is one or more offenses committed in the course of the same transaction.

Multiple criminal events being sentenced together may have occurred on the same or different dates. Offenses that occur on different dates are almost always separate criminal events. Parole and Probation agents initiating a worksheet in MAGS should verify with the State's Attorney if there is any uncertainty as to whether a sentencing event involves a single criminal event or multiple criminal events.

• Terrer # @ Count • Offense date • Count • Co	his apply?	
Convicted Offense Title Convicted Offense Convicted Offense Title Co	his apply?	
Alternet Comparison Alternet Comparison <th>his apply?</th> <th></th>	his apply?	
Attempt Compignizery Solicitation Entiancement Nora Image With Citis Code Source Source Offenses Formultiple vicinims stacking rule Offenses Coore Offenses Coore (Against a Person Only) A seriounce in during Cases I - Coort Online a Prinding of a delinquent at tw/n 5 years of the date of the most resent instant offense C Four Adult Citistical Record I - D - None Apply Decay factor @ None C Four Adult Citistical Record I - D - None D Four Adult Parade/Trobations Visioning C - None finding of a delinquent at tw/n 5 years of the date of the most resent instant offense - I - None - Non	his apply?	
None Prease Salact VII CIIS Code Source CIIS Code Source CIIS Code Source CIIS Code Source CIIS Code Source CIIS Code Source CIIS Code Source CIIS Code CIIIS Code CIIIIS Code CIIIIS Code CIIIIS Code CIIIIS Code CIIIIS Code CIIIIIS Code CIIIIIIIIIIIIIIIIIIIIIIIIIIIIIIIIIIII	his apply?	
Vill Cli S Code Seurce Stat. Max Offense Score (Against a Person Only) A Setionness Category A Setionness Category I - Courts of their Climate Supervision - Setionness Category - Setionness Category I - Source Offense Store (Against a Person Only) - Setionness Category - Setionness Category I - Courts of their Climate Supervision - Setionness Category - No Information Category I - Source Offense Climate Store (I - Only Person Offense Courted I - Only Person Offense Courted I - Only Person Offense Courted I - Only Person Offense - Setionness Category I - Source Offense Climate Store (I - Only Person Offense Courted I - Only Person O		
Offender Score Offender Score (Against a Person Only) A beitstend Offender Occurred • • 0 - 10 more frohting Class • 1 - 10 more frohting Class • 0 - 10 more frohting of a delinquent at m/m 5 years of the date of the most recent instant offense • 0 - 20 years or older of 0 findings of a delinquent at m/m 5 years of the date of the most recent instant offense • 1 - 10 ded 20 years and 3 or more findings of a delinquent at m/m 5 years of the date of the most recent instant offense • 2 - Under 20 years and 3 or more findings of a delinquent at m/m 5 years of the date of the most recent instant offense • 0 - Note • • 0 - Note <td></td> <td></td>		
A. Relationship to CS When Instant Offense Occurred A. Seriounees Cellerger A. Seriounees Cel	Min. Term	
O - Noise Principal Case O - Noise Principal Case O - Speed P		
O - 23 years or older in 05 findings of a delinquent at with 5 years of the ator treatmin offense 1 - Under 23 years and 1 - 25 finding of a delinquent at with 5 years of the date of the most recent instant offense 2 - Under 23 years and 1 - 25 finding years and 2 - 25 finding years		
O R None O R None No Weagon No Weagon Vec Weagon S = Moderate Pream or Explosite Pream or Explosite To Prior Adult Panole/Probation Violation O D		
1 = Yes		
Offender Score: Offense Score:		
Suidelines Range for Offense To Calculate Guidelines Range		
To To		
2		

Enter the Offense Date (in MM/DD/YYYY format). If the offense date covers a range of dates, enter the most recent date (or end date) for the range.

The case number is pre-formatted with standard identifiers based on the jurisdiction selected in the *Offender Information* screen (e.g., The case number field will pre-populate with the MDEC prefix corresponding to the user's jurisdiction). Case numbers that are assigned using the MDEC format should be entered into MAGS using the following format:

- **CJJCRYY#####**
- Where JJ= 2-digit jurisdiction code and YY= filing year

The case number should be entered in its entirety <u>without</u> dashes, spaces, or other punctuation. The case number should include <u>all</u> leading prefixes, zeroes or other standard identifiers.

To enter the Convicted Offense Title, select the *Most Common Offenses* button or the *Search* button.

		Maryland S	Sentencing Guidelines Worksheet - OFF	ENSE/OFFENDER SCORE	Save this page	Delete this Offense	Cancel
* Event # 🔞	*Count	* Offense date		*Case #			
		MM /	DD / YYYY	COGCR			
			<u>\.</u>				
* Convicted Offens	e Title		×	K			
			Most Common Offenses	Search			

Selecting the *Most Common Offenses* button presents the user with an alphabetical listing of the 25 most common offenses.

Search:									
	Offense Offense	CJIS Code CJIS Code	Source	Туре Туре	Level	Min	Max	Serious. Categ.	Fine
Select	Assault, 1st degree	1-1420	CR, §3-202	Person	Felony		25Y	Ш	
Select	Assault, 2nd degree	1-1415	CR, §3-203	Person	Misd.		10Y	V	2500
Select	Assault, reckless endangerment	1-1425, 1-1430	CR, §3-204(a)	Person	Misd.		5Y	V	5000
Select	Burglary, 1st degree	2-3000	CR, §6-202(c)	Property	Felony		20Y	Ш	
Select	Burglary, 2nd degree	2-3010	CR, §6-203(c)(1)	Property	Felony		15Y	IV	
Select	Burglary, 3rd degree	2-3020	CR, §6-204	Property	Felony		10Y	IV	
Select	Burglary, 4th degree	2-3030, 2-3040, 2- 3045, 2-3050	CR, §6-205	Property	Misd.		3Y	VII	
Select	CDS Possession - Cocaine, 1st offense (SENTENCE DATE on/after 10/1/17)	1-1110, 1-1111, 1- 1112, 1-1113, 1- 1114, 1-1115, 1- 1117	CR, §5-601(c)(1)(i)	Drug	Misd.		1Y	VII	5000
Select	CDS Possession - Cocaine, 2nd or 3rd offense (SENTENCE DATE on/after 10/1/17)		CR, §5-601(c)(1)(ii)	Drug	Misd.		18M	VII	5000
Select	CDS Possession - Cocaine, 4th or subsequent offense (SENTENCE DATE on/after 10/1/17)		CR, §5-601(c)(1)(iii)	Drug	Misd.		2Y	VII	5000

Selecting the *Search* button presents the user with the full Guidelines Offense Table. The user can then choose to search by Offense Title, CJIS Code, Source, or Offense Type. Users may also simultaneously search all columns in the offense table by entering text or partial information in the <u>Search</u> field.

Search: assault, 1st degree								
Offense Offense	CJIS Code CJIS Code	Source	Type	Level	Min	Мах	Serious. Categ.	Fine
Select Assault, 1st degree	1-1420	CR, §3-202	Person	Felony		25Y	Ш	

Upon identifying the correct offense, click the *Select* button.

Search: assault, 1st degree								
Offense Offense	CJIS Code CJIS Code	Source	Туре Туре	Level	Min	Мах	Serious. Categ.	Fine
Select Assault, 1st degree	1-1420	CR, §3-202	Person	Felony		25Y	Ш	

In the event that a guidelines-eligible offense cannot be located in the Guidelines Offense Table, users should contact the MSCCSP Helpdesk at (301) 403-4165 for assistance. Please be prepared to provide the following offense-specific information: offense name, MD Code Article number, and CJIS Code (if available).

Once an offense is selected, MAGS will automatically populate offense-specific information, such as Seriousness Category, CJIS Code, Source, Statutory Maximum, and any applicable Statutory Minimum, in the *Offense/Offender Score* screen. Non-suspendable statutory minimum terms will be indicated by the initials "MM" in the "Min. Term" field. In addition, the guidelines range will be automatically adjusted to account for statutory maximums and/or non-suspendable mandatory minimums. Users should review the offense-specific information to ensure that the correct offense has been selected. An improper offense selection will result in an improper calculation of the guidelines range.

			Maryland S	Sentencing	g Guidelines Worksheet - OF	FENSE/OFFENI	DER SCORE	Save this page	Delete this Offense	Cancel
* Event # 🔞	*Count		* Offense date				*Case #			
1	1		04	/ 01	/ 20	124	C 0 6 C R 2	4001478		
* Convicted Offense	Title		\backslash							
Assault, 1st degree			\backslash		Most Common Offens	ses Searc	h			
O Attempt 💿 Consp	oiracy 🔿 Solicitation 💡	Enhancement			-	r multiple v	victims stacking	To which victin	n does this apply?	
		None	~ \		rule 😯 O Yes 🔍 No			Please Select		~
				7	O Yes O No					
			_							
I-VII	CJIS Code	1-1420	Source	CR, §3	3-202		Stat. Max	25Y	Min. Term	

Attempt, Conspiracy, Solicitation

Users should indicate whether the offense involves an Attempt, Conspiracy, or Solicitation. For expanded explanations, please use the Information **2** icon.

				Maryland	d Sentencing Guidelines Worksheet -	OFFENSE/OFFENDER S	CORE	Save this page	Delete this Offense	Cancel
* Event # 😧	*Count	:		* Offense date 04	/ 01 /	2024	*Case # C 0 6 C R 2 4	001478		
* Convicted (Assault, 1st	Offense Title				Most Common Offe	nses Search				
O Attempt	• Conspiracy	Solicitation 💡	Enhancement None	~	Flag offense rule 😧 O Yes 🔍 No	or multiple victi	ns stacking	To which victi Please Select	m does this apply?	~
I-VII	I	CJIS Code	1-1420	Source	CR, §3-202		Stat. Max	25Y	Min. Term	

The following attempt, conspiracy, and solicitation offenses have a different maximum penalty and/or a different seriousness category from their underlying offense, and thus have their own unique entry in the Guidelines Offense Table:

<u>Offense</u>	Seriousness Category
Murder, 1 st degree, conspiracy	I
Murder, 1 st degree, solicitation	II
Murder, 1 st degree, attempted	II
Murder, 2 nd degree, attempted	III
Rape, 1 st degree, attempted	II
Rape, 2 nd degree, attempted	111
Sex Offense, 1 st degree, attempted (offense date <i>prior to</i> 10/1/17)	II
Sex Offense, 2 nd degree, attempted (offense date prior to 10/1/17)	III

For any of these offenses, users must select the appropriate attempt, conspiracy, or solicitation offense from the Guidelines Offense Table as opposed to selecting the underlying offense and the corresponding attempt, conspiracy, or solicitation radio button as noted above. The attempt, conspiracy, and solicitation radio buttons will be deactivated when the user has selected any one of these offenses.

Enhancements

Users can also identify cases where the guidelines range should be adjusted because the offense is a subsequent drug offense, a subsequent COV or the offender is a repeat sex offender by selecting the applicable enhancement from the drop down menu.

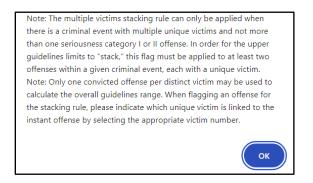
				Maryland	l Sentencing G	uidelines Worksheet -	OFFENSE	e/offender sco	ORE	Save this page	Delete this Offense	Cancel
* Event # 🚱	*Count		* Offens	e date					*Case #			
1	1		04		/ 01	1	2024		C 0 6 C R 2 4	001478		
			1									
* Convicted Offense T	Title		1									
Assault, 1st degree			1		N	lost Common Off	enses	Search				
O Attempt O Conspi	iracy 🔿 Solicitation 🔞	Enhancemen	: \			Flag offense	for mu	Itiple victim	s stacking	To which victim	does this apply?	
£		None	J,	~		rule 😯				Please Select		~
		None	V			🗌 🗸 Ves 💿 No						
			drug offens			, §5-905)						
I-VII III	CJIS Code		COV / 10Y M COV / 25Y M						Stat. Max	25Y	Min. Term	
			COV / LIFE I									
		Repeat sex	offender / LI	FE max (CF	R, §3-313)							

Multiple Victims Stacking Rule

When there is a criminal event with multiple victims and not more than one seriousness category I or II offense, the upper guidelines range for each offense with a unique victim are added to find the correct overall range. Select *Yes* in this field to apply the multiple victims stacking rule. Each offense with a unique victim must be flagged for proper calculation of the overall guidelines range.

	Maryland Sentencir	g Guidelines Worksheet - OFFENSE	OFFENDER SCORE	Save this page	Delete this Offense	Cancel
* Event # 🚱 *Count	* Offense date		*Case #			
1 1	04 / 01	/ 2024	C06C1	24001478		
* Convicted Offense Title						
Assault, 1st degree		Most Common Offenses	Search			
○ Attempt			ltiple victims stacking	To which victi	n does this apply?	
None	~	Ves O No		Please Select		~
		0 165 0 100				

When a user flags an offense for the multiple victims stacking rule, an alert message will ask the user to verify that the aforementioned conditions are met. The user should then select "OK" to continue.



After flagging an offense for the multiple victims stacking rule, users will be prompted to select a victim number in the corresponding drop-down under *"To which victim does this apply?"* This is to ensure that only one offense per distinct victim is flagged for the *"stacking"* rule.

			Maryland	d Sentencing G	uidelines Worksheet - OFFEN	ISE/OFFENDER SO	CORE	Save this page	Delete his Offense	Cancel
* Event # 🚱	*Count		* Offense date				*Case #			
1	1		04	/ 01	/ 2024		C 0 6 C R 2 4 0	01478		
* Convicted Offen	se Title								/	
Assault, 1st degre	e			N	lost Common Offenses	Search		/	/	
O Attempt O Cor	nspiracy 🔿 Solicitation 💡	Enhancement			Flag offense for n	nultiple victin	ns stacking	To which victim	does this apply?	
		None	~		rule 😧 Yes O No			Please Select		~
I-VII III	CJIS Code	1-1420	Source	CR, §3-	202		Stat. Max	Victim 1 Victim 2 Victim 3 Victim 4		
Offender Sco	pre					Offe	ense Score (A	Victim 5 Victim 6 Victim 7		
* A. Relationship t	o CJS When Instant Offense C	Occurred 🚱				A. 5	eriousness Catego	victim 5		- 11
	Other Criminal Justice Supervisi	ion						Victim 10 Victim 11 Victim 12 Victim 13		
* B. Juvenile Delin • 0 = 23 years recent instan	or older or 0 findings of a delin	quent act w/in 5 ye	ears of the date of t	he most			ictim Injury 🕑 No Injury Injury, Non-Perma	Victim 14 Victim 15 Victim 16		
most recent i	years and: 1 or 2 findings of a instant offense						Permanent Injury	Victim 18		- 11
2 = Under 23	3 years and: 3 or more findings of	of a delinquent act	w/in 5 years of the	date of				Victim 19		*

Offender Score (continued)

Once the convicted offense information has been entered, users will be prompted to complete part A of the Offender Score for each individual offense, as the score may differ between offenses committed on different dates. The remaining Offender Score sections will pre-populate based on the selections that were made and saved on the prior Offender Score tab. Once part A has been scored, MAGS will automatically calculate the total Offender Score.

A. Relationship to CJS When Instant Offense O	
O = None or Pending Cases	
O 1 = Court or Other Criminal Justice Supervisi	on
* B. Juvenile Delinquency 🚱	
 0 = 23 years or older or 0 findings of a deline recent instant offense 	quent act w/in 5 years of the date of the most
 1 = Under 23 years and: 1 or 2 findings of a most recent instant offense 	
2 = Under 22 years and: 2 or more findings of	2
the most recent instant offense	of a delinquent act w/in 5 years of the date of
C. Prior Adult Criminal Record C o None 0 - None 0 - None 0 - Minor	Apply Decay Factor 😧
• C. Prior Adult Criminal Record 😧	Apply Decay Factor 🍘
C. Prior Adult Criminal Record O = None 1 = Minor	Apply Decay Factor 🍘
 C. Prior Adult Criminal Record O = None 1 = Minor 3 = Moderate 	Apply Decay Factor 🍘

Offense Score

For offenses against a person, the user is required to enter components of the Offense Score. Users make a selection by clicking the appropriate response category. The Seriousness Category will automatically populate upon selection of the offense. Once all components of the Offense Score are entered, MAGS will automatically calculate the Offense Score.

Offense Score (Against a Pe	erson Only)	
A. Seriousness Category	Ш	5
 B. Victim Injury O No Injury Injury, Non-Permanent Permanent Injury or Death 		
 C. Weapon Presence ? No Weapon Weapon Other than Firearm Firearm or Explosive 		
D. Special Victim Vulnerability No Yes		
Offense Score:		5

Guidelines Calculation

Once the convicted offense information, total Offender Score, and Offense Score, if applicable, have been entered, select the *Calculate Guidelines Range* button. This will calculate the guidelines range for the individual offense as well as the overall guidelines range for the case.

Guidelines Range for Offense	3M	То	4Y	Calculate Guidelines Range
Overall Guidelines Range	3M	То	4Y	

Users must click the Save this page button prior to navigating to another area of the guidelines worksheet.

Adding Additional Offenses

To add an additional offense, first select the *Close* button on the *Offense/Offender Score* screen.

Guidelines Range for Offense	3M	То	4Y	Calculate Ouide lines Range
Overall Guidelines Range	3M	То	4Y	
				Save this page Delete this Offense Close

This window will close and the user will be returned to the main *List of Offenses* screen. Select the *Add Offense* button to add any additional offenses and follow the same instructions as above.

			MARYLAND AUTOMATED GUID	PELINES SYSTEM		
Logged in as ma	gs\state.					Log Off Home Search
Last Name: MCWI Offender Infe		Name:THOMAS SID:1123665	Victim Information Sentence	GLS/Overall Sentence	Alternatives to Incarceration	Departure / Submit
	/	Maryland Se	entencing Guidelines Worksheet		Save this	page Previous Next
Add Offense						
Event #	Count	Offense Description	Guidelines	Case #		Select
1	1	Assault, 1st degree	3M to 4Y	C06CR240014	78	/ 💼
1	2	Felony theft or theft scheme, at least \$1,50 less than \$25,000 (SENTENCE DATE on/aft 10/1/17)		C06CR240014	78	∕ ₩
Overall Guidelines	s Range: 3M To 4	4Y				

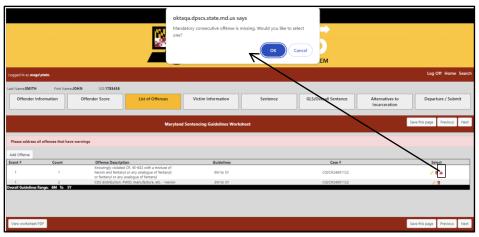
Offenses Involving Mandatory Consecutive Sentences

When there is a criminal event with multiple offenses, and the sentence for one of the offenses is statutorily required to run consecutive to the sentence for another offense in the same criminal event, the person completing the sentencing guidelines worksheet shall add the upper limit of the guidelines range for the offense whose sentence is required to run consecutive to another offense to the upper limit of the guidelines range for the eligible other offense to obtain the upper limit of the overall guidelines range.

The sentencing event illustrated below involves two adjudications: (1) *Distribution of Heroin* and (2) *Knowingly violated CR, § 5-602 with fentanyl*. Pursuant to CR, §5-608.1(c), the sentence imposed for *Knowingly violating CR, § 5-602 with fentanyl* shall be consecutive to and not concurrent with any other sentence imposed under any other provision of law. Therefore, the upper limit of the guidelines range for *Knowingly violated CR, § 5-602 with*

fentanyl must be added to the upper limit of the guidelines range for the eligible other offense (in this case, the *Distribution of Heroin*) to obtain the upper limit of the overall guidelines range.

Upon adding an offense whose sentence is statutorily required to run consecutive to the sentence for another offense in the same criminal event and clicking the red alert icon, users will receive the following alert message indicating that the offense with a mandatory consecutive sentence needs to be linked to another eligible offense. Click "OK."



Users will then be prompted to link the offense with the mandatory consecutive sentence to another offense within the same criminal event.

			Maryland Sentencing Guidelines Worksheet - 0		Save this page	Delete this Of
Event # 😥	*Count	* Offense date		*Case #		C
1	1	03 / 01	/ 2024	C02CR24001122		
* Convicted Offense T	itle					
Knowingly violated Cl	R, 55-602 with a mixture of heroin and f	fentanyl or any analogue of fentanyl; or fentanyl or any ana	log Most Common Offenses Search			
Mandatory Consecut	ive Offense 😧					
None						
Diases coloct on off	ense for this to run consecutive to					
Please select an off	ense for this to run consecutive to					
			Mandand Canteerion (5, idelinas Wederbart) -		Save this page	Dalata this
* Event # Q	*Count	* Offense date	Maryland Sentencing Guidelines Worksheet - 6		Save this page	Delete this
* Event # 😧	"Count	* Offense date		*Case #	Save this page	Delete this C
* Event # 😧	"Count	* Offense date 03 / 01	Maryland Sentencing Guidelines Worksheet - I		Save this page	Delete this C
• Event # 🕢 1	1			*Case #	Save this page	Delete this C
1 • Convicted Offense 1	1 Title	03 / 01	/ 2024	"Case # C 0 2 C R 2 4 0 0 1 1 2 2	Save this page	Delete this o
1 • Convicted Offense T Knowingly violated C	1 Title R. §5-602 with a mixture of heroin and		/ 2024	"Case # C 0 2 C R 2 4 0 0 1 1 2 2	Save this page	Delete this o
1 Convicted Offense 1 Knowingly violated C Mandatory Consecut	1 Title R. §5-602 with a mixture of heroin and	03 / 01	/ 2024	*Case # C02CR24001122	Save this page	Delete this C
1 • Convicted Offense T Knowingly violated C	1 Title R. §5-602 with a mixture of heroin and	03 / 01	/ 2024 alog Most Common Offenses Search	*Case # C02CR24001122	Save this page	Delete this Of

Once linked, the upper limits for the two offenses will be added together to reflect the mandatory consecutive sentence nature of the offense.

ast Name:SMITH	First Name:JOF	IN SID:1783456		/					
Offender Inf	ormation	Offender Score	ist of Offenses	Victim Information	Sentence	GLS/Overall Sentence	Alternatives to Incarceration	Departu	ire / Submi
									T
		/	Maryland	entencing Guidelines Work	heet			Save this page	Previous
Add Offense			Maryland S	entencing Guidelines Work	heet			Save this page	Previous
Add Offense	Count	Off ase Description		entencing Guidelines Work: Guidelines	heet	Case #			Previous
	Count 1	Of: See Description nowingly violated CR, IS-60 heroin and fentaryl or any ar or fentaryl or any analogue o	02 with a mixture of nalogue of fentany!		heet	Case # C02CR24001122		Si	

Modifying Entered Offenses

To edit or delete previously entered offenses, click on the Edit \swarrow or Delete $\overline{\mathbf{m}}$ icon, respectively, that appears under the "Select" column for the offense of interest in the *List of Offenses* screen.

*Please note that users must ensure that any *nolle prosequi* or merged offenses are deleted from the sentencing event for proper calculation of the overall guidelines range for the case.

If an entered offense is deleted, the overall guidelines range will be automatically re-calculated for the sentencing event. If an entered offense is modified, the user must select the *Calculate Guidelines Range* button within the *Offense/Offender Score* pop-up screen for the modified offense to re-calculate the overall guidelines range for the sentencing event.

Differing Offender Scores as displayed on the PDF

Once the total Offender Score(s) and individual and overall guidelines ranges have been calculated, when viewing a PDF of the worksheet, three total Offender Scores will be displayed, one corresponding to each offense on the worksheet. When part A of the Offender Score differs between offenses, a score of 0 points for part A of the Offender Score will be marked with a blue circle and the individual guidelines range associated with 0 points will be recorded in blue. A score of 1 point will be marked with a green circle and the individual guidelines range associated with 1 point will be recorded in green.

	OFFENDER SCORE	GUIDELINES RANGE
А.	Relationship to CJS When Instant Offense Occurred OF None or pending cases ()= Court or other criminal justice supervision	1st Con. Off. 18Y 25Y TO
В.	 Suvenile Delinquency 23 years or older or 0 findings of a delinquent act w/in 5 years of the date of the most recent offense 1 - Under 23 years and: 1 or 2 findings of a delinquent act w/in 5 years of the date of the most recent instant offense 2 - Under 23 years and: 3 or more findings of a delinquent act w/in 5 years of the date of the most recent instant offense 	2nd Con. Off. 2Y 5Y TO 3rd Con. Off.
с.	Prior Adult Criminal Record 0 = None 3= Moderate 1 = Minor 5 = Major Prior Adult Parole/Prob Violation	
D.	0 = No (1)= Yes	Overall
<u>_</u>	4 OFFENDER SCORE(S)	Guidelines Range

4.4 Victim Information

This section collects information about the victim in the case. Victim information must be completed for every case. If there are multiple victims, the *Victim Information* screen should be completed using the information relating to the victim in the most serious offense. If the case does not involve a victim, select "No" from the drop down menu for the first item and the remaining items will automatically populate as "No." While the majority of the victim information fields should be completed by the worksheet preparer, it may be necessary for the judge or judge's designee to complete various victim information fields post-sentencing, for instance the *Victim Present*, *Written VIS*, and *Oral VIS fields*.

			MARYLAND AU		S ES SYSTEM			
Logged in as mags\state.							Log Off Home	e Search
	e: THOMAS SID: 112366 fender Score	5 ist of Offenses	Victim Information	Sentence	GLS/Overall Sentence	Alternatives to Incarceration	Departure / Su	bmit
		Maryland Se	entencing Guidelines Work	sheet		Save this	page Previous	Next
 Victim Victim Participation Victim Notification Form Victim Notified Plea Victim Notified Date Victim Present Written VIS Oral VIS No Contact Requested 	Yes Yes Yes Yes Yes No Yes Yes	> > > > > > > > > > >						
View worksheet PDF						Save this	page Previous	Next

Users may find descriptions of each Victim Information item by clicking on the Information 😢 icon next to the item of interest.

Users must click the Save this page button prior to navigating to another area of the guidelines worksheet.

4.5 Sentence

This section collects the sentence information for each convicted offense in the case. At or following sentencing, the actual sentence and any changes to the guidelines worksheet should be entered by the court clerk, judge, or judge's designee.

Sentence information can be added or edited by selecting the Edit / icon which corresponds to the offense of interest on the *Sentence* screen.

				ATED GUIDELINES SYSTEM		
Logged in as <i>mags\state</i> .					\mathbf{A}	Log Off Home Search
Last Name: MCWILLIAMS	First Name: THOMA	AS SID:1123665				
Offender Information	Offender S	core List of Offenses	Victim Information	Sentence GLS/Overa	Il Sentence Alternatives to Incarceration	Departure / Submit
		Maryland Se	ntencing Guidelines Worksheet		2	ave this page Previous Next
Event #	Count	Offense Description	Case #	Guidel	ines Intence	Entered
1	1	Assault, 1st degree	C06CR24001	478 3M to	4Y 🦯 🗑	0
1	2	Felony theft or theft scheme, at least \$1,50 less than \$25,000 (SENTENCE DATE on/afte 10/1/17)		478 P to :	зм 🦯 🗑	

A new window will open that enables users to enter all pertinent sentence information. This information includes: total sentence imposed, the suspend all but amount (including any active jail/prison, credit for time served and/or amount of home detention), credit for time served and amount of home detention. Users are required to input values in each of these four fields. In addition, users will need to complete the *Offense Sentence* section for each adjudicated offense in the case. Failure to input sentence information for each adjudicated offense will result in an inaccurate assessment of guidelines compliance.

	Maryland	I Sentencing Guideli	nes Worksheet - OFFENSE SENTENCE		Save this page	Close
Offense: Assault, 1st degree Event #: 1 Count : 1	Case #: C06CR	24001478				
Sentence for Offense						
*Total Sentence 😥		*Credit for Time	Served 😧			
🗆 LIFE 😧 or				Day(s)		
GENERALLY SUSPENDED or		DAYS CALCULATO	R			
	Year(s)	*Home Detentio	•			
	Month(s)	"Home Detentio	n 🥹			
	Day(s)			Year(s)		
				Month(s)		
*Suspend All But (includes any active jail/prison, creaserved, or home detention) 😧	dit for time			Day(s)		
	Year(s)	Sentence	e Served			
	Month(s)		for this offense consecutive to anothe	r count in		
	Day(s)	this sentencing of	event? 🥹			
		Please Select		~		
*Guidelines Applicable Sentence 🔞						
	Year(s)	PBJ				
	Month(s)	Was a probation	before judgment granted for this offe	nse?		
	Day(s)	Please Select		~		
Options						
Subsequent Offender Proven	Restitution Pro	ven	Economic Loss to the Victim/Restituti	on 😧		
Please Select 👻	Please Select	~	\$0.00			
			Unknown Amount			
					Save this page	Close

<u>Please note that MAGS assumes 365 days in a year and accordingly 30.417 days in a month, and fields that are automatically calculated by the system reflect this assumption.</u>

Total Sentence

Enter the total sentence imposed in years, months, and/or days, including the suspend all but amount, credit for time served and home detention time. To indicate that a life sentence has been imposed for an offense, click the checkbox next to "Life". Selecting "Life" automatically populates the Total Sentence field with 100 years, since life sentences are assigned a numerical equivalent of 100 years for the purposes of guidelines compliance calculation. Note: "Lhfe" will be automatically checked when "Murder, 1st degree" is the adjudicated offense.

Offense:Murder, 1st degree Event ≉: 1 Count : 3 Sentence for Offense Stal Sentence @	Case #: C06C	*Credit for Time Served 📀		
🖬 LIFE 😧 or			Day(s)	
GENERALLY SUSPENDED or		DAYS CALCULATOR		
100	Year(s)			
0	Month(s)	*Home Detention 🚱		
0	Day(s)		Year(s)	
			Month(s)	

If the sentence for an offense is **generally suspended**, the user should click the checkbox next to "Generally Suspended" and all of the sentence fields will populate with zero (0).

Offense: Felony theft or theft scheme, at least \$1,500 but le Sentence for Offense	ess than \$25,000	(SENTENCE DATE on/after 10/1/17) Event #: 1 Count	:: 2 Case #: C06CR24001478
*Total Sentence 🕢	-	*Credit for Time Served 🚱	
LIFE 😥 or		0	Day(s)
GENERALLY SUSPENDED (2) or		DAYS CALCULATOR	
0	Year(s)		
0	Month(s)	*Home Detention 🔞	
0	Day(s)	0	Year(s)
		0	Month(s)

Suspend All But

Enter the suspend all but time in years, months, and/or days. The suspend all but time should include any active jail/prison, credit for time served or amount of home detention. For example, a sentence of *10 years all suspended, credit for 32 days* should be entered as follows:

In the Total Sentence field, the user should enter "10" for Year(s), while in the Suspend All But field, the user should enter "32" for Day(s).

	Marylan	d Sentencing Guidelines Worksheet - OFFENSE SE	INTENCE
Offense: Assault, 1st degree Event #: 1	Count : 1 Case #: C06Cl	R24001478	
Sentence for Offense			
*Total Sentence 🔞		*Credit for Time Served 🔞	
🗆 LIFE 😮 or			Day(s)
GENERALLY SUSPENDED (2) or		DAYS CALCULATOR	
10	Year(s)		
	Month(s)	*Home Detention 🚱	
	2.43	0	Year(s)
	Day(s)		
	Day(s)		Month(s)
			Month(s) Day(s)
"Suspend All But (includes any active jail served, or home detention) 🔞			
		Sentence Served	
	I/prison, credit for time	* Is the sentence for this offense consecutiv	Day(s)
	l/prison, credit for time Year(s)		Day(s)
served, or home detention) 😧	Vprison, credit for time Vear(s) Month(s)	* Is the sentence for this offense consecutiv	Day(s)
served, or home detention) 😧	Vprison, credit for time Vear(s) Month(s)	* Is the sentence for this offense consecutiv this sentencing event? 😧	Day(s)
served, or home detention)	Vprison, credit for time Vear(s) Month(s)	* Is the sentence for this offense consecutiv this sentencing event? 😧	Day(s)
Served, or home detention) 32 Guidelines Applicable Sentence @	Vprison, credit for time Year(s) Month(s) Day(s)	* Is the sentence for this offense consecutive this sentencing event? Please Select	Day(s)

In the Credit for Time Served field, the user should again enter "32" for Day(s) to specify that the suspend all but amount is credit for time served.

	Marylan	d Sentencing Guideli	ines Worksheet - OFFENSE SENTENCE		 Save this page	Close
Offense: Assault, 1st degree Event #: 1 Count :	1 Case #: C06Cl	R24001478				
Sentence for Offense						
*Total Sentence 😧		*Credit for Time	Served 🔞			
🗆 LIFE 😧 or		32		Day(s)		
GENERALLY SUSPENDED () or		DAYS CALCULATO	DR			
10	Year(s)					
	Month(s)	*Home Detentio	n 🚱			
	Day(s)	0		Year(s)		
				Month(s)		
*Suspend All But (includes any active jail/prison, o served, or home detention) 🔞	redit for time			Day(s)		
	Year(s)	Sentence	e Served			
	Month(s)		for this offense consecutive to another	count in		
32	Day(s)	this sentencing of	event? 😧			
		Yes		~		
*Guidelines Applicable Sentence 🚱						
0	Year(s)	PBJ				
0	Month(s)	Was a probation	before judgment granted for this offer	nse?		
32	Day(s)	No		~		
Options						
Subsequent Offender Proven	Restitution Pro	ven	Economic Loss to the Victim/Restituti	on 😧		
Please Select	Please Select	~	\$0.00			
			Unknown Amount			
					Save this page	Close

Credit for Time Served

Enter the amount of credited time in days. Users may click on the *Days Calculator* to open up a separate window that allows the user to determine the amount of credited time from a particular start date to a particular end date. Clicking the *Today* button will automatically populate the current date as the end date.

🚱 Days Calculator - Google Chrome	-	×
• oktaqa.dpscs.state.md.us/mags/DaysCalculator.jsp		Q
Start Date: 04/01/2024 End Date: 05/02/2024 Today Calculate Days 32 * Save		
*This tool is designed to assist with the calculation of credit time. Both the st included when calculating the number of days served. The judges and/or attor determining the official number of days of credit.		

By selecting *Save*, the calculated number of days will be saved and populated into the Credit for Time Served field on the *Offense Sentence* screen.

Home Detention

Enter the amount of home detention in years, months, and/or days. Note: If a user enters a sentence that involves credit for time served and a period of home detention, the credit for time served will need to be subtracted from the home detention. For example, a sentence of 10 years suspend all but 1 year home detention with credit for 62 days, should reflect "303 days" in home detention (i.e. 365 days home detention – 62 days credit for time served).

Guidelines Applicable Sentence

The Guidelines Applicable Sentence field will be automatically populated after the first four fields are entered. The Guidelines Applicable Sentence will equal the sum of the Credit for Time Served, Home Detention, and active Jail/Prison (i.e., the amount in the Suspend All But field). This is the portion of the sentence that will be assessed to determine if a sentence is compliant with the guidelines.

Users may find descriptions of each of these fields in MAGS by clicking on the Information 😢 icon next to the field of interest.

Subsequent Offender Proven

The Subsequent Offender Proven field may be used to indicate whether the subsequent offender status was proven. Users must select "Yes" from the drop down menu for this field if a sentence enhancement for a subsequent drug offense or a COV was selected in the previous *Offense/Offender Score* screen, and the subsequent offender status was proven.

Restitution Proven

Users may indicate whether restitution was ordered by selecting the appropriate response from the drop down menu in the Restitution Proven field.

Economic Loss to the Victim/Restitution

This field is <u>required</u> for all Criminal Law Article, Title 7 and Title 8 offenses, but may be provided for other offenses if known. The amount of economic loss equals the amount of restitution ordered by a Circuit Court judge or, if not ordered, the full amount of restitution that could have been ordered. If the economic loss to the victim or the restitution amount is unknown, check the box for "Unknown Amount" in this field.



Sentence Served

For each offense, users must indicate whether the sentence is to be served consecutively to another count in the sentencing event. If the sentence is consecutive to another count in the sentencing event OR the sentence for another count in the sentencing event is to be served consecutively to the sentence for the offense, this field should be marked "Yes". Sentences marked "Yes" will be summed to obtain the total sentence length for the case. When "Yes" is selected, a message will appear alerting the user that the sentences for both counts must be marked as consecutive in order for the consecutive nature of the sentences to be reflected in the *GLS/Overall Sentence* section. The user should then select "OK" to continue.

If the case has only one offense, mark this item "No".

	Maryland	Sentencing Guidel	ines Worksheet - OFFENSE SENTENCE			Save this page	Close	
Offense: Assault, ist degree Event #: 1 Count : 1	Case #: C06CR2	4001478						
Sentence for Offense								
*Total Sentence 😥		*Credit for Time	Served 🔞					
LIFE 😧 or		32		Day(s)				
GENERALLY SUSPENDED 😢 or		DAYS CALCULATO	DR					
10	Year(s)	*Home Detentio	tome Detention 😥					
	Month(s)	0		Year(s)				
	Day(s)	0		Month(s)				
*Suspend All But (includes any active jail/prison, credi served, or home detention) 😧	t for time			Day(s)				
	Year(s)	Cantona	- Comunal					
	Month(s)	Sentence						
32		his sentencing	e for this offense consecutive to anothe event? 🔞	r count in				
	buy(b)	Yes		~				
*Guidelines Applicable Sentence 🔞								
0	Year(s)	PBJ						
0	Month(s)	Was a probation	before judgment granted for this offe	nse?				
32	Day(s)	No		~				
Options								
Subsequent Offender Proven	Restitution Prov	en	Economic Loss to the Victim/Restituti	ion 🔞				
Please Select 🗸	Please Select	~	\$0.00					
			Unknown Amount					
						Save this page	Close	
Options Subsequent Offender Proven	Restitution Prov	en	\$0.00			Save this page	Ck	

Note: When users enter sentence information for an offense that is statutorily mandated to run consecutively to another offense, this field will automatically default to "Yes" for both the offense with the mandated consecutive sentence, and the other eligible offense to which it is linked.

PBJ

The *PBJ* field allows users to indicate if a probation before judgment was granted for the offense by selecting the appropriate response from the drop down menu.

Sentence Entered Column

Once the sentence information has been completed and saved, a check mark will be displayed under the "Entered" column for each offense with completed sentence information.

			MARYLAND AU		S IES SYSTEM		
Logged in as <i>mags\state</i> .						\backslash	Log Off Home Search
Last Name:MCWILLIAMS	First Name: THC	DMAS SID:1123665					
Offender Informatio	n Offende	er Score List of Offenses	Victim Information	Sentence	GLS/Overall Sentence	Alternatives to Incarceration	Departure / Submit
	[J				
		Maryland Ser	ntencing Guidelines Work	sheet		Save t	h page Previous Next
Event #	Count	Offense Description	c	ase #	Guidelines	Sentence	ntered
1	1	Assault, 1st degree		R24001478	3M to 4Y	/ 音	
1	2	Felony theft or theft scheme, at least \$1,500 less than \$25,000 (SENTENCE DATE on/after 10/1/17)		R24001478	P to 3M	× 0	
Overall Guidelines Range:	3M To 4Y						

To delete individual sentence information for a particular offense, users may click the "delete" icon that corresponds to the appropriate offense.

					ES SYSTEM		
ogged in as mags\state.							Log Off Home Searc
ast Name: MCWILLIAMS	First Name: THON	IAS SID:1123665					
Offender Information	Offender	Score List of Offenses	victim Information	Sentence	GLS/Overall Sentence	Alternatives to Incarceration	Departure / Submit
		Maryl	land Sentencing Guidelines Wor	ksheet		Save	this page Previous Nex
Event #	Count	Offense Description		Case #	Guidelines	Sentence	Entered
1	1	Assault, 1st degree		R24001478	3M to 4Y	<u>,</u> ī,	
1	2	Felony theft or theft scheme, at lea less than \$25,000 (SENTENCE DATE 10/1/17)		R24001478	P to 3M		

Once deleted, users will see an alert message confirming that sentence information has been successfully deleted.

		\					
			MARYLAND AU		ES SYSTEM		
Logged in as <i>mags\state</i> .							Log Off Home Searcl
Last Name:MCWILLIAMS	First Name: THO	MAS SID:1123665					
Offender Information	Offende	r Score List of Offenses	Victin Information	Sentence	GLS/Overall Sentence	Alternatives to Incarceration	Departure / Submit
-		Marylan	d Sentencing Guidalines Work	sheet		Save ti	nis page Previous Next
Event #	Count	Offense Description	c	ase #	Guidelines	Sentence	Entered
1	1	Assault, 1st degree	COGCE	324001478	3M to 4Y	/ 🗊	
1	2	Felony theft or theft scheme, at least less than \$25,000 (SENTENCE DATE or 10/1/17)		324001478	P to 3M	/ 10	0

Users must click the Save this page button prior to navigating to another area of the guidelines worksheet.

4.6 Guidelines/Overall Sentence

The *Guidelines/Overall Sentence* section collects the remaining sentence-specific information. This screen will display the overall sentence, overall guidelines applicable sentence, and overall guidelines range across all convicted offenses. The overall sentence, overall guidelines applicable sentence, and overall guidelines range are automatically populated by MAGS after the user has entered the necessary information in the previous sections.

Last Name:MCWILLIAMS First Name:TH	DMAS SID	:1123665						
Offender Information		Offender Score	List of Offenses	Victim Information	Sentence	GLS/Overall Sentence	Alternatives to Incarceration	Departure / Submit
				Maryland Sentencing Guidelines Worl	sheet			Save this page Previous Next
Sentence Overall (Acro	ss All O	ffenses):						
Total Sentence		*Date of Sentencing						
Life × 0	0	07 /	01 / 2025					
12	Year(s)	*Disposition Type 🔞						
	Month(s)	Other plea agreement		×				
	Day(s)		original sentencing event or a modification t	a crime of				
Suspend All But		violence sentence? Original Sentencing Event		~				
	Year(s)							
	Month(s)	 Modification to Crime of Vi Please Select 	olence Sentences	~				
32	Day(s)							
Credit		*Probation		Year(s)				
32	Day(s)	0		Month(s)				
Home Detention		0		Day(s)				
0	Year(s)			(ii)				
	Month(s)	50% of Sentence Announced	• •					
	Day(s)							
Guidelines Applicable Sentence		Victim Court Costs Imposed	0 V					
0	Year(s)							
	Month(s)	No Contact Ordered 🔮	v					
32	Day(s)							
Overall Guidelines Range		Parole Notification 0	~					
3M to 4Y								
		Additional Information or In (You may enter up to 275 char	stitutional / Parole Recommendation scters.)					
				4				
				**				

The user is responsible for completing the information in the columns on the right-hand side of the *GLS/Overall Sentence* screen. This information pertains to the overall case.

- Date of Sentencing Enter the date of sentencing in MM/DD/YYYY format.
- Disposition Type Select the numeric code that corresponds to the nature and circumstances of the conviction and sentencing. Detailed descriptions of the possible disposition types may be accessed by clicking on the Information ⁽²⁾ icon next to this field.
- Is this sentencing event the original sentencing event or a modification to a crime of violence sentence? If the sentencing event involved a crime of violence (as defined in CR, §14-101), select if the event was an "Original Sentencing Event" or a "Modification to Crime of Violence Sentence".
- **Modification to Crime of Violence Sentences** If the sentencing event is a modification to a crime of violence, select one of the following modifications from the drop-down menu:
 - Pursuant to Maryland Rule 4-345
 - HG, § 8-507 order
 - Three-Judge Panel Review
- **Probation** Enter any probation time that the offender received in years, months, and/or days. If no term of probation was given, then the user should enter "0" in the Year(s) field.
- **50% of Sentence Announced** Indicate whether there was an announcement regarding the mandatory serving of 50% of the sentence for a *violent offense* before becoming eligible for parole and/or conditional release under mandatory supervision.
- Victim Court Costs Imposed Indicate whether victim-related court costs were imposed pursuant to Courts and Judicial Proceedings Article, §7-409, Annotated Code of Maryland and Maryland Rule 4-353. Since victim-related court costs are expected to be imposed for all crime types, this field should be completed regardless of whether the case involved a direct victim.

- No Contact Ordered Indicate whether the judge ordered the defendant to have no contact with the victim.
- **Parole Notification** Indicate whether the judge made a written request for notification of a parole release hearing.

The sentencing judge, judge's designee, or court clerk may record any recommendations or additional information in the comments box located at the bottom of the *GLS/Overall Sentence* screen.

4.7 Alternatives to Incarceration

The Alternatives to Incarceration section collects additional sentence information, specifically the use of corrections options programs and other alternatives to incarceration, including community service and/or criminal fines imposed. Users must indicate whether the offender was sentenced to a corrections options program or some other alternative to incarceration by selecting "Yes" or "No" from the corresponding drop down menu. If the offender was not ordered to participate in any such program, select "No" from the drop down menu, and the program selections will be disabled. If the offender was ordered to participate in a corrections options program and/or some other alternative to incarceration, select "Yes" from the drop down and then continue to select all of the programs that apply. For detailed explanations of these fields, users may utilize the information \Im icons.

If the offender was sentenced to community service or ordered to pay a fine, the number of community service hours and the dollar amount of the fine should be entered.

Last Name:MCWILLIAMS First Name:THOMAS SID:11236	55					
Offender Information Offender Score	List of Offenses	Victim Information	Sentence	GLS/Overall Sentence	Alternatives to Incarceration	Departure / Submit
	Marylanc	I Sentencing Guidelines Work	ksheet		Sa	ve this page Previous Next
• Was the offender sectenced to a Corrections Options program u No	nder Commission criteria? 🥹					
Select all that apply: Drug Court (includes pre-sentence participation in drug court) Other problem-solving court (includes pre-sentence participation	n in a problem-solving court):					
Home Detention (includes recommendation that is pending app HG, § 8-507 order Inpatient substance abuse treatment Inpatient mental health treatment Work Release (includes recommendation that is pending approv Weekend (or other discontinuous) incarceration						
* Was the offender sentenced to some other alternative to incarce Yes	ration? 😢					
Select all that apply: Outpatient substance abuse treatment Outpatient mental health treatment Other (explain):		*				
Community Service						
45 hours						
\$ 0.00						
View worksheet PDF					Sa	ve this page Previous Next

4.8. Departure

MAGS will automatically indicate whether the overall sentence is a departure from the overall guidelines range. If the overall sentence is a departure from the overall guidelines range, the court clerk, judge, or judge's designee should document the reason(s) for the departure using the drop down menu(s) next to "Departure Code." Up to three departure reasons may be provided. When the judge's reason for sentencing outside of the guidelines range is not listed in the drop down menu, the court clerk, judge, or judge's designee should select reason (9) for a downward departure or reason (18) for an upward departure. Upon making one of the "Other circumstances" selections, the court clerk, judge, or judge's designee should comment on the circumstances which led to the departure in the box provided in the right-hand section of the *Departure/Submit* screen.

Offender Information Offender Score List of Offenses Victim Information Sentence GLS/Overall Sentence Alternatives to Incarceration	Departure / S	ubmit
Maryland Sentenciny Guidelines Worksheet	Save this page	Previous
DEPARTURE No The provided sentence is outside of the recommended guidelines range. Effective July 1, 2025, the list of com- been revised. The list summarizes some of the most common reasons provided by judges and is provided surgery to make it easier for the judge to document the reason(s) for imposing a sentence outside of the recommended guidelines range. Effective July 1, 2025, the list of com- been revised. The list summarizes some of the most common reasons provided by judges and is provided surgery to make it easier for the judge to document the reason(s) for departure from the sentencing guidelines. If one of the common reasons	nmon departure reasc rovided does not fit th	ons has ne specific
sentencing event, judges should use the code "10" or "19" for "other" and enter text to describe the reason		
Departure Code Depart		
10 - Other circumstances (explain) v Departure Code Please Select v		
H Departure Code 10 or 19 (Please Explain) (You may enter up to 430 characters.) Defendant interactors are nonther case.		
By checking this box, I agree to now electronically submit the information contained within this worksheet to the Maryland State Commission on Criminal Sentencing Policy. Submit		
View worksheet PDF	Save this page	Previous

MAGS will automatically mark "No" for Departure for cases adjudicated by an MSCCSP binding plea agreement. An MSCCSP binding plea is a plea agreement presented to the court in agreement by an attorney for the government and the defendant's attorney, or the defendant when proceeding pro se, that a court has approved relating to a particular sentence and disposition. An MSCCSP binding plea agreement means an agreement to a specific amount of active time (if any), not merely a sentence cap or range. The court has the discretion to accept or reject the plea. The agreement is binding on the court under Maryland Rule 4-243(c) if the court accepts the plea. By MSCCSP rule, sentences in cases adjudicated by an MSCCSP binding plea are considered guidelines-compliant. In this instance, MAGS will indicate where there has been no guidelines departure due to adjudication by an MSCCSP binding plea by displaying "(MSCCSP Binding Plea)" in pink below "No" for Departure.

Last Name:MCWILLIAMS First Name:THOMAS Site Offender Information Offender Score	1123665 List of Offenses Victim Information Sentence GLS/Overall Sentence Alternatives to Incarceration	Departure / Submit
	Maryland Sentencing Guidelines Worksheet	Save this page Previous
DEPARTURE Yes No (MSCCSP Binding Plea)	< real statement of the	

In addition, consistent with the rule concerning compliance and credited time, MAGS will automatically mark "No" for Departure for cases where the offender was sentenced to credit for time served with no additional postsentence incarceration time and the amount of credited time exceeds the overall guidelines range. Lastly, pursuant to guidelines rule, sentences will be flagged as guidelines-compliant if they include a sentence to a *corrections options* program and if the defendant's initial sentence plus any suspended sentence falls within or above the overall guidelines range, and the defendant's current sentencing event and any pending charges do not include a crime of violence under Criminal Law Article (CR), § 14-101, sexual child abuse under CR, § 3-602, escape, or a law of the United States or of any other state or the District of Columbia similar to the aforementioned offenses. In this instance, MAGS will indicate when there is no guidelines departure by displaying "(Corrections Options)" in pink below "No" for Departure.

.ast Name:MCWILLIAMS First 1	Name:THOMAS SID:112366	;					
Offender Information	Offender Score	List of Offenses	Victim Information	Sentence	GLS/Overall Sentence	Alternatives to Incarceration	Departure / Submit
		Mar	and Sentencing Guidelines W	orksheet			Save this page Previous
DEPARTURE Yes ((Corrections Options)	No						

Users must click the Save this page button prior to navigating to another area of the guidelines worksheet.

4.9 View/Print/Save Sentencing Guidelines Worksheet

A PDF version of the guidelines worksheet can be viewed, printed, or saved to the user's hard drive prior to submission by clicking on either the *View worksheet PDF* button located at the bottom of each screen in MAGS or the download \clubsuit icon on the MAGS *Home* screen. <u>Please note that users should click the *Save this page* button prior to viewing the PDF to ensure that all of the entered information is reflected in the PDF.</u>

MARYLAND) SENTE	CING	OFFENDER NAME -	Last, First, M	liddle			SID #	SEX		IRTHDATE	JURISDICTIC
GUIDELINE	S WORK	SHEET	MCWILLIAMS, T	HOMAS, JOI	HN			1123665	2	_M_F 04	01 1980	6
PSI	DATE 0	F OFFEN	SE DATE OF SEN	ENCING	DISPO	SITION TYPE	MODIFICATIO	ON TO REPRESENTATIO	N ETHN	ICITY	RACE (Select a	all that apply)
Yes X No	04	01 20	24 07 01	2025			COV SENTER		Hispanic/			Asian
	04		24 07 01	2025	V MSCCSP L	oinding plea agreeme	nt (if applicabl Per MD Rule	Finate	origin		Alaska Native	
AT THIS	OFFENSES	CRIMINAL EVENTS		-	Other pleader plead	a agreement	HG. § 8-507	Public defender		InknownBi	ack or African - merican	 Native Hawaiian o other Pacific Islam
ENTENCING			WORKSHEET #		— Piea, no a — Court tria		Three-Judg	- Court appointed		Court	hite	Conci rucine Islan
NUMBER OF:	2	1	CRIMINAL EVENT #	1 -	— Court trial		Review	- Self	Costs I X Yes	NoO		Unknown
OFFENSE TIT	ILE.			-	I-VII	CJIS CODE	MD.C	ODE, ART, & SECTION	STAT, MAX			
Lst Offense	(Count	n										
Assault, 1st degree		9			ш	1-1420	CR, §3-202		25Y		C06	CR24001478
2nd Offense							_					
	(Count)		0 but less than \$25,000	SENTENCE	VI	1-1136, 1-1160	CR, §7-104	g)(1)(i)	5Y		C06	CR24001478
DATE on/after 10		icasi \$1,50	o out iess than 325,000	SERVIENCE								
Ird Offense	,											
											1	
							GUIDELINES	ACTUAL SENTENCE		1		
JETENSE SCO	KE(S) – off	ense Agai	nst a Person Only	0	FENDER :	SCORE	RANGE					
st Off 2nd Off	3rd Off	A. Seriou	sness Category	A. Relation		/hen Instant	1st Offense	1st Offense	(0	onsecutive)		
1 1	1 =	V - VII		Offense			3M	Total Sentence 10Y 0M 0		uspend all but 0	Y 0M 32D	
3 3	3 =	IV		OF Non	e or pending	cases		Home Det. 0Y 0M 0D	0	redit 32D		
5 5	5 =	ш				iminal justice	4Y ТО	For theft, fraud, and related crimes, please	indicate: DEconomic L	xss \$;00	nknown Amount
8 8	8 =	п		supe	rvision		2nd Offense	Subsequent Offender Proven	Yes X No	Restitut	ion Proven	Yes XNo
10 10	10 =	T		B. Juvenile	Delinquency		2nd Offense	2nd Offense		onsecutive)		
10 10	10	•		(0)= 23 ye	ears or older o	r 0 findings of a	Р	Total Sentence 2Y 0M 0D	5	uspend all but 0	Y 0M 0D	
st Off 2nd Off	3rd Off	 Victim 	Injury	deline	quent act w/in of the most re	5 years of the	то	Home Det. 0Y 0M 0D		Credit 0D		
0	0 =	No inju	у	Gate	of the most re-	cent offense	<u>3M</u> 10	For theft, fraud, and related crimes, please Subsequent Offender Proven	indicate: Seconomic Li Yes X No	ss \$ 2012.68	; DU	No No
1 1	1 =	Injury, r	ion-permanent	1 = Unde	er 23 years and	d: 1 or 2 findings	3rd Offense	3rd Offense	_ 165 _ 110	Pietoso		
2 2	2 =	Perman	ent injury or death	of a date	delinquent act of the most re	w/in 5 years of the cent instant offense		ord offense				
			n Presence	2 = Unde	r 23 years and	d: 3 or more uent act w/in 5	то	For theft, fraud, and related crimes, please	indicate: DEconomic L	as \$	- DW	nknown Amount
0 0	0 =	No wea		vear	s of the date o	f the most recent		Subsequent Offender Proven	YesNo		ion Proven	
1 1	1 =		other than firearm	ínsta	nt offense			Additional Sentence Information				
2 2	2 =	Firearm	or explosive									
1st Off 2nd Off	2-4.05	D. Specia	Victim Vulnerability		ult Criminal F	Record 3 = Moderate			Community Service		Fine \$	v
			i victim vulnerability	1 = Mine		5 = Maior		Was the offender sentenced to If yes, select all that apply:			Home detention	Yes 🗴
0 0	0 =	No						Suspended sentence per CR. § 5-6		atient substance ab		Work release
1 1	1 =	Yes		D. Prior Adi	ult Parole/Pr	ob Violation 1 = Yes		Inpatient mental health treatment		(or other discontinue		_ Work release
-						165		Other problem solving court (specify)		for ease aneonation		
		OFFENSE	SCORE(S)	<u>0</u>	OFFE	NDER SCORE(S)	Overall Guidelines Range					
VICTIN	INFORM/	TTON	PEASON	FOR GUID		DADTUDE	Multiple Counts Only	Was the offender sentenced to				
vicini,		III ON	REASON	FORGOID	ELINES DI	EPARTORE		If yes, select all that apply:	Outpatient substan	ce abuse treatment	: Outpatient m	ental health treatm
					_ ,		3M	Other (explain):				
lictim			No		0			Additional Informati				
ictim participation		Yes	No		[то	Institutional/Parole Recon	includation	KEN PHEL	.PS	
ictim notification fi lictim notified plea		Yes Yes	No Departu	e Code 9 or 3	18 (Please	Explain):	4Y			Worksheet Comple	eted By	
lictim notified plea lictim notified date				ady serving a le	engthy senten	ice in another case.			I			
lictim present			No						I		mey's Office	
Written VIS	_	Yes 🔺	No			[50% of			Title		
Dral VIS			No			I	Sentence		I			
lo contact request	ed 🔟	Yes —	No				Announced for COVs			Sentencing Judge	(Please Drint)	
No contact ordered	<u>_X</u>	Yes _	No							sentencing Judge	(Please Phint)	
							YesNo					
			DEPARTURE	<u> </u>	No			Parole NotificationY	es <u>X</u> No	Sentencing Judge	s Signature	

The court clerk, judge, or judge's designee must print or save a PDF version of the completed guidelines worksheet prior to submission. This hard copy or PDF file should be uploaded to MDEC and/or provided to the Court Clerk for distribution.

Saving the Worksheet

Once a PDF version of the guidelines worksheet has been opened from MAGS, users may save the PDF by clicking on *File* or *Menu* at the top left corner of the screen and selecting *Save As* from the menu.

🖬 🔐 🛱 🖄	SP_Report - 2025	1_ × + Create				
<u>O</u> pen	Ctrl+O					Find text or to
Open recent files	>					
Create	>	MARYLAND SENTENCING OFFENDER NAME - Last, First, Middle		SID #		THDATE JURISDICTION
Com <u>b</u> ine files	/	GUIDELINES WORKSHEET MCWILLIAMS, THOMAS, JOHN PSI DATE OF OFFENSE DATE OF SENTENCING DIS	POSITION TYPE	1123665 MODIFICATION TO REPRESENTATION		01 1980 6 RACE (Select all that apply)
Save	Ctrl+S	Yes X_No 04 01 2024 07 01 2025	SP binding plea agreement	COV SENTENCES (if applicable) Per MD Rule 3-345	Hispanic/Latino Ameri origin or Ali	rican Indian Asian aska Native k or AfricanNative Hawaiian or
Save as	Shift+Ctrl+S	AT THIS OPPENDED EVENTS WORKSHEET # 1 OF - Plea, SENTENCING 2 1 COUNTY # 1 - County	no agreement trial	HG, § 8-507 Order Court appointed Three-Judge Panel Self	Victim Court Costs Imposed	rican other Pacific Islander
Save as other	>	OFFENSE TITLE		MD CODE, ART, & SECTION	XYes No Othe STAT. MAX MIN TERM	r Unknown CASE #
Export a P <u>D</u> F	>	1st Offense (Count 1) Assault, 1st degree I	П 1-1420	CR, §3-202	25Y	C06CR24001478
Protect Using Password		2nd Offense (Count 2) Felony theft or theft scheme, at least \$1,500 but less than \$25,000 (SENTENCE	T 1-1136, 1-1160	CR, §7-104(g)(1)(i)	5Y	C06CR24001478
Share file		DATE on/after 10/1/17) 3rd Offense				
Print	Ctrl+P			GUIDELINES ACTUAL SENTENCE		
Search	>	OFFENSE SCORE(S) – Offense Against a Person Only OFFEND <u>1st Off 2nd Off 3rd Off</u> A. Seriousness Category A. Relationship to Conference Offense Decored	R SCORE	RANGE 1st Offense 1st Offense	(Consecutive)	01/ 335

Printing the Worksheet

When printing a hard copy of the guidelines worksheet from the PDF file, it may be necessary to select *Fit* or *Fit to screen* from the printer properties to ensure that the entire guidelines worksheet will be displayed properly on an 11 by 8.5 inch sheet of paper. It may also be necessary to print the guidelines worksheet in color if the text appears too light when the worksheet is printed in black and white.

OFFENDER NAME - Last, First, Middle		SID # SEX	BIRTHDATE JURIS
Print		XM FL a	× t all that a
			Asian
Printer: iR-ADV C5840	 Properties 	Advanced	Help ?Native H other Pa
2			Unknow
Copies: 1	Print In grays	cale (black and white) 🗹 Save ink/toner 🕕	SE #
Pages to Print	/	Scale: 91%	6CR2400
All Current Pages			6CR2400
More Options			
		11 x 8.5 Inches	
Page Sizing & Handling ()			
1 <u>Si</u> ze Poster Multiple	Booklet		
5 8 Fit Actual size		Lington from 1 Kington Karlander (Kington Karlander) (Kington Karl	Unknown Amour
10	%		
Shrink oversized pages Custom Scale: 100	%		Unknown Amou
Choose paper source by PDF page size			XYes
2 Print on both sides of paper			
Flip on long edge Flip on short edge		All of the second secon	Unknown Amour
1 Orientation:			
d O Auto O Portrait O Landscape			12
0			in 🗆 Work rele
Comments & Forms		<	>
	marize Comments	Page 1 of 1	Yes No
			mental healt
Page Setup		Print	Cancel
X Yes - No Departure code 5 or 10 (Frease Explan			pieceu by
Tes Image: No X Yes No Defendant already serving a lengthy sentence in and		State's A	ttomey's Office
— Yes — No	50% of Sentence	Title	
X Yes - No	Announced for COVs	Sentencing Jud	ge (Please Print)
.X Yes — No	YesX No		
DEPARTURE X Yes No		Parole NotificationYesX NoSentencing Jud	ne's Signature

4.10 Submission of Completed Sentencing Guidelines Worksheet

After the guidelines worksheet has been completed, the designated submitter will be asked on the *Departure/Submit* screen to check the box indicating that they agree to electronically submit the completed worksheet to the MSCCSP. This is intended to prevent a guidelines worksheet from being prematurely or accidentally submitted. Once this box has been checked, the worksheet may be electronically submitted by clicking the *Submit* button. All required fields marked with a red asterisk (*) must be completed prior to submission. If the user attempts to submit a worksheet without completing all required fields, an error message will be displayed describing which screer is missing a required field. To correct the error, simply fill in the missing field(s) with valid values and click the *Save this page* button before returning to the *Departure/Submit* screen. In addition, users should always click the *Save this page* button prior to submitting the worksheet to ensure that all of the entered information has been properly stored to the MAGS system. <u>Please note that the submit option will only be</u> available to users with permission to submit a case (see Section 2.4 for details on user access and permissions).




Once the user has clicked *Submit*, the completed case information will be saved to the Maryland Sentencing Guidelines Database and only the court clerk, judge, or judge's designee will be able to view the submitted guidelines worksheet. The submitted case will still be listed on the MAGS *Home* screen, but users will not have the option to edit, or delete the case. An open (i.e., not yet submitted) case can be distinguished from a submitted case on the *Home* screen as the user will see the box checked under the "Submitted" column. Once a worksheet has been submitted, court clerks, judges, and judges' designees will see a download icon under the "Select" column, while all other users will see the word "Submitted" instead of the Edit, Delete, and PDF icons.



4.11 Distribution of Completed Sentencing Guidelines Worksheet

Prior to closing the browser session for a specific case, it is suggested that the court clerk or judge's designee print a copy of the completed worksheet, ask the judge to sign the completed worksheet, and then either upload the signed copy of the worksheet to MDEC or provide the signed copy of the worksheet to the Clerk's Office for distribution. This process may vary slightly in each jurisdiction. The Clerk's Office should then ensure that copies of the guidelines worksheet are sent to the Court file, the State's Attorney, and the defense attorney and attached to the commitment order if the defendant receives any period of incarceration or to the probation order if the defendant is put on probation immediately (in the case of a split sentence, a copy of the worksheet should be sent to the appropriate Parole and Probation office). The Clerk's Office may choose to scan the signed copy of the worksheet and deliver it electronically to the respective agencies. Additionally, the completed worksheet may be accessible via MDEC. For easy reference, these distribution instructions are copied at the bottom of the PDF guidelines worksheet.



It is <u>not</u> necessary to send a copy of the guidelines worksheet to the MSCCSP, as the electronic submission process saves the completed case information to the Maryland Sentencing Guidelines Database.

4.12 Making Changes to a Sentencing Guidelines Worksheet After Submission

On occasion, it may be realized that an error has been made in a submitted guidelines worksheet. In such an instance, the court clerk, judge, or judge's designee should send an e-mail to the MSCCSP Helpdesk at <u>msccsp@umd.edu</u>. The e-mail should include the following information: case number, offender name, a brief explanation of the specific error, and the requested modification. The MSCCSP will make the requested change in the MAGS application and then send back a revised PDF of the sentencing guidelines worksheet. The court clerk or judge's designee should take the proper steps to ensure that the revised worksheet is distributed to all appropriate parties.

4.13 Viewing a Copy of a Submitted Sentencing Guidelines Worksheet

Access to view guidelines worksheets after they have been submitted is limited to the court clerk, judge, or judge's designee. Once a worksheet has been officially submitted, a SUBMITTED stamp along with the date of submission appears in the lower right hand corner of the worksheet PDF.

